BO3100	Region 2 Regional Workforce Development and Chief Elected Officials Board Meeting
DATE:	FEBRUARY 6, 2020
TIME:	12:00 PM
LOCATION:	Iowa Workforce Development
PHONE:	641.422.1524

## AGENDA FEBRUARY 6, 2020

#### 1. Welcome

#### 2. Action Items

a. RWDB/CEO Approval of February 6 Agenda and October 31,2019 meeting minutes and November 26, 2019 electronic meeting minutes.

RWDB Motion\_\_\_\_\_\_ 2<sup>nd</sup>\_\_\_\_\_\_\_ Vote
CEO Motion 2<sup>nd</sup> Vote

- b. Oath of Office for Gayla Toebe
- 3. Director's Announcements and Title I Updates
- 4. Title II: Adult Education / Literacy Updates
- 5. Title III: Wagner Peyser Updates
- 6. Title IV: Investing in Iowans Report
- 7. Discussion / Information Items:
  - 1. Acceptance of Appeal.
  - 2. Whose to be on Executive committee.
- 8. Upcoming Meetings for your Calendar ~

**April 30, 2020 and August 27** 

9. Adjournment

# Regional Workforce Development Board/ Chief Elected Officials Meeting October 31, 2019

**RWDB Present:** Kelly Hansen, Sandra Leake, Sherry Becker, James Ackley, Terri Swanson, Nick Foley, Hunter Callanan, Mary Ott, Julie Dannen, Sis Grieman, James Erb

**RWDB Absent:** Jennifer Breister, Cindy Harris, Eric Kingland **CEO Present:** Mark Smeby, Terry Derby, Barb Francis, Sis Grieman, Corey Eberling, Linda Tjaden, Tim Latham

**CEO Absent**: Tim Latham, Mark Kuhn

**Staff:** Patti Hanson, Regional Director, Kristi Dunn, Terry

Schumaker, Dean Continuing Ed-NIACC,

#### 1.0 Welcome

Kelly thanked everyone for attending.

**2.0** RWDB/CEO Approval of October 31 Agenda and August 1,2019 meeting minutes

•	RVVDD				
	Motion	Ackley	2 <sup>nd</sup>	Callanan	Vote:Unanimous
•	CEO				
	Motion	Francis	2 <sup>nd</sup>	Latham	Vote:Unanimous
•	Corey Ebe	rling, CEO Cha	ir, admin	istered the Oath	of Office for Julie
	Dannen to	represent Bu	siness of	Dealerbuilt to th	ne Region 2 LWDB.

- Conversation regarding the need to Appoint a new Chairperson and Vice Chair to the Youth Standing Committee. Hunter Callanan has been asked and is receptive to the position of Chairperson. Action item will be brought forth for the next meeting for the vote.
- Approval for application of Gayla Toebe onto the LWDB to represent the Community College.

**RWDB** 

Motion: Becker, 2<sup>nd</sup> by Callanan, Vote: Unanimous

CEO

Motion: Grieman, 2<sup>nd</sup> by Francis, Vote: Unanimous Oath of Office to be administered at the next meeting.

#### 3.0 Title 1 Reports

• Patti spoke to the group about the information provided in the report and the outreach efforts that the group is doing. Also announced the resignations of Terry Schumaker and Kris Dunn.

 Youth Standing Committee and open Board positions~ Conversation to move forward with filling the Chair and Vice Chair positions for the Youth Standing Committee, and continue to hold the quarterly meetings? Both boards agreed there is still much work to be done and that the committee meetings and board meetings should continue as scheduled and possibly even more frequently in order to fill the open positions on the LWDB.

Question: CEO's asked what we still are in need of for the board membership? Patti stated we still need representation from Apprenticeship and that possibly SeeBees may be interested. We need representation from a Labor Union, and School District. The combined board asked for an email showing exactly where we are as far as membership matrix and what the needs are. Board Support will send that document out for their review.

#### Realignment Conversation:

CEO Chair Corey Eberling stated that the "Realignment/Restructure" conversation is still moving forward. At this time Joint meetings between the CEO's and LWDB will continue at least quarterly with the possibility that the LWDB may need to meet more often. The CEO's will have a meeting in Des Moines on November 20<sup>th</sup> regarding the appeal. The December meeting topic is 28 E agreements for Board Support.

Question: What do we do if the Department of Labor comes back after the appeal with the determination to move to 6 regions? Corey stated that is what we will need to do then.

#### 4.0 Title II Reports

- 4.1 Enrollment update as of 10/15/19
- ESL Schedule of locations and dates/times August December 2019
- Adult Basic Education/High School Equivalency Diploma Schedule of locations and dates/times August – December 2019

#### 5.0 Title III Reports

- 2019 Q3 Wagner Peyser Report
- DVOP Success Story
- FAVA Presentation

#### **6.0 Title IV Reports**

- 6.1 IVRS Report as of September 30, 2019
- Future Fest Video

Next Meeting will be January 30, 2020 and April 30, 2020 at noon at the IowaWORKS center.

#### Adjournment

RWDB

Motion Ackley, 2<sup>nd</sup> Swanson Vote: Unanimous

CEO

Motion Latham, 2<sup>nd</sup> Francis Vote: Unanimous

OATH OF OFFICE
OF
Name Street City
Term beginning: Term ending:
Filed in office of
SECRETARY OF STATE
Secretary of State
BY:

STATE OF IOWA COUNTY OF					
Ι,	, do	solemnly	swear	that I	will
support the Constitution of the U	nited Sta	tes and the	e Constit	ution c	of the
State of Iowa, and that I will faith	nfully and	d impartiall	ly, to the	e best o	of my
ability, discharge all the dutie	es as a	member	of the	Work	force
Development Board for Region _	pursua	int to Iowa	Code Se	ction 8	4A in
the State of Iowa as now or herea	after requ	uired of lav	٧.		
5	iignature	of Appoint	tee		
Sworn to and subs			-		
WITNESS my hand and official sea and date last written above.	l at			th	e day
S		of Notary			
<u>-</u> Т	itle				



May 24, 2018

#### **Board Members:**

Governor Reynolds recently signed legislation making changes to the process for appointments to Local Workforce Development Boards (WDB) in lowa. Under the new law, Chief Elected Official (CEO) Boards are authorized to make appointments to local boards. The Governor no longer performs this function. The new process is outlined below:

- 1. A candidate for appointment or re-appointment must complete an application to serve on the Local WDB and submit the completed application to the CEO Board for consideration.
- 2. The CEO Board must review the application and vote on whether to appoint the applicant to serve on the Local WDB.
- 3. If the CEO Boards to appoint an applicant to the Local WDB, the CEO Board must send to Iowa Workforce Development (IWD) within ten (10) days of the appointment all of the following:
  - 3.1. The application for the appointee that is completed as required respectively by the appointee and the chairperson of the CEO Board;
  - 3.2. The completed Oath of Office for the new appointee; and
  - 3.3. An updated roster matrix for the Local WDB reflecting the new appointment. Note: If the CEO Board makes more than one appointment at a time, the CEO Board may include one updated roster matrix that reflects all new appointments.

Please send the above documents to IWD Board Administrator Shelly Evans at: <a href="mailto:Shelly.Evans@iwd.iowa.gov">Shelly.Evans@iwd.iowa.gov</a>, who will file the completed Oath of Office with the Secretary of State. Once the Oath of Office has been filed, a Certificate of Appointment will be issued by IWD reflecting the appointment and showing the term dates. The Certificate will be sent to the new member of the Local WDB.



## GUIDANCE:

# Membership Requirements for Local Workforce Development Boards

May 24, 2018

## 1. Background.

- 1.1. In September of 2017, the U.S. Department of Labor (USDOL) conducted a review of Iowa's workforce development system under the federal Workforce Innovation and Opportunity Act (WIOA) that focused on Regions 5, 10, and 12.
- 1.2. The USDOL Monitoring Report, dated November 8, 2017, included a finding that Iowa's Local Workforce Development Boards (WDBs) had membership structures that did not comply with WIOA § 107(b) and 20 CFR § 679.320.
- 1.3. During the 2018 legislative session, the Iowa General Assembly enacted Senate File 2353 (2018), which amends Iowa Code § 84A.4 to:
  - 1) Make the requirements for Local WDB membership under Iowa law the same as those in WIOA § 107(b); and
  - 2) Alter how the gender balance requirement and political affiliation limitation in Iowa Code chapter 69 applies to Local WDBs.
- 1.4. The changes to Iowa Code § 84A.4 are now in effect.
- 1.5. This memo contains the membership requirements for Local WDBs under WIOA § 107(b), 20 CFR § 679.320, and Iowa Code § 84A.4(2), as amended by Senate File 2353 (2018).

## 2. References.

- 2.1. Federal Workforce Innovation and Opportunity Act, Public Law No. 113-128 (WIOA).
- 2.2. 20 CFR Part 679, Subpart C (2018).
- 2.3. Iowa Code § 84A.4, as amended by Senate File 2353 (2018).
- 2.4. Federal Adult Education and Family Literacy Act, as amended by WIOA Title II (AEFLA).
- 2.5. Federal Wagner-Peyser Act, Public Law No. 73-30, as amended by WIOA Title III.

2.6. Federal Rehabilitation Act of 1973, Public Law No. 93–112, as amended by WIOA Title IV and Public Law No. 114–95 (Rehab Act).

## 3. The Vision for Local WDBs Under WIOA.

The vision for Local WDBs under WIOA is to serve as a strategic leader and convener of local workforce development system stakeholders. Local WDBs partner with employers and the workforce development system to develop policies and investments that support:

- 1) Public workforce system strategies that support regional economies;
- 2) The development of effective approaches including local and regional sector partnerships and career pathways, and
- 3) High quality, customer centered service delivery and service delivery approaches.

## 4. The Purpose of Local WDBs Under WIOA.

The purpose of Local WDBs under WIOA is to:

- 1) Provide strategic and operational oversight in collaboration with the required and additional partners and workforce stakeholders to help develop a comprehensive and high-quality workforce development system in the local area and region;
- 2) Assist in the achievement of the State's strategic and operational vision and goals as outlined in the Unified State Plan or Combined State Plan; and
- 3) Maximize and continue to improve the quality of services, customer satisfaction, and effectiveness of the services provided in the local area and region.

## 5. Authority Within Represented Entities.

- 5.1. Representatives of business may have optimum policy-making authority or hiring authority for the business they represent. All other members of the Local WDB must be individuals with optimum policy-making authority within the entities they represent.
- 5.2. A representative with "optimum policy-making authority" is an individual who can reasonably be expected to speak affirmatively on behalf of the entity that the individual represents and to commit that entity to a chosen course of action.

## 6. Alternative Entity.

Because of the changes to Iowa Code § 84A.4, no Local WDB can comply with Iowa law and qualify as an "alternative entity" under WIOA § 107(i).

## 7. Chairperson.

The Local WDB must select a chairperson from among its representatives of business.

## 8. Voting Status.

- 8.1. The members described in Sections 9, 10, 11, and 12 must be voting members.
- 8.2. The optional members described in Section 13 may be voting or nonvoting members.

## 9. Representatives of Business.

- 9.1. A majority of the Local WDB's voting members must be representatives of business.
- 9.2. At least two of the Local WDB's business representatives must represent a "small business" as that term is defined by the Small Business Administration (SBA). The SBA's Table of Small Business Size Standards must be used to determine when a business representative qualifies to serve as a small business representative on the Local WDB. The SBA Table is available on the agency's website here.
- 9.3. Each business representative must be an owner, chief executive officer, chief operating officer, or other individual with optimum policy-making authority or ultimate hiring authority.
- 9.4. Each business representative must provide employment opportunities in in-demand industry sectors or occupations.
  - 9.4.1. An "in-demand industry sector" is an industry sector that has a substantial current or potential impact (including through jobs that lead to economic self-sufficiency and opportunities for advancement) on the State, regional, or local economy and that contributes to the growth or stability of other supporting businesses, or the growth of other industry sectors.
  - 9.4.2. An "in-demand occupation" is an occupation that currently has or is projected to have a number of positions (including positions that lead to economic self-sufficiency and opportunities for advancement) in an industry sector as to have a significant impact on the State, regional, or local economy.
  - 9.4.3. The determination of whether an industry sector or occupation is in-demand shall be made by the State WDB or Local WDB, as appropriate, using State and regional business and labor market projections, including the use of labor market information.
- 9.5. Each business representative must be appointed from among individuals who are nominated by local business organizations and business trade associations such as a local Employers' Council of Iowa (ECI), Chamber of Commerce, etc.

## 10. Representatives of the Workforce.

At least 20 percent of the Local WDB's voting membership must be representatives of the workforce who meet the requirements in this Section.

## 10.1. Labor Organizations.

- 10.1.1. At least two of the Local WDB's workforce representatives must be representatives of labor organizations, where such labor organizations exist in the region.
- 10.1.2. The Local WDB's representatives of labor organizations must be appointed from among individuals who are nominated by local labor organizations.
- 10.1.3. If no labor organizations exist in the region, representatives of labor must be selected from the other workforce representative groups described in Sections 10.2 through 10.4.

## 10.2. Registered Apprenticeship Program(s).

- 10.2.1. A Registered Apprenticeship program is an apprenticeship program registered with the U.S. Department of Labor, Employment and Training Agency, Office of Apprenticeship.
- 10.2.2. At least one of the Local WDB's workforce representatives must be a representative of a joint labor-management, or union-affiliated, Registered Apprenticeship program within the region.
- 10.2.3. Each Registered Apprenticeship program representative must be a training director or member of a labor organization.
- 10.2.4. If no union-affiliated Registered Apprenticeship programs exist in the region, the training director of a Registered Apprenticeship program with no union affiliation must be appointed, if one exists.

## 10.3. Community-Based Organization(s).

- 10.3.1. The Local WDB's workforce representatives may include one or more representatives of community-based organizations that have demonstrated experience and expertise in addressing the employment, training, or education needs of individuals with barriers to employment, including organizations that serve veterans or that provide or support competitive integrated employment for individuals with disabilities.
- 10.3.2. A "community-based organization" is a private nonprofit organization (which may include a faith-based organization), that is representative of a community or a significant segment of a community and that has demonstrated expertise and effectiveness in the field of workforce development.
- 10.3.3. An individual or entity with "demonstrated experience and expertise" is an individual or entity who:

- 1) Is an individual employed by an organization who has the knowledge and skills necessary to advise other employees of that organization about the education, skill development, job training, career counseling services, and credentials, including services provided through the workforce development system, required to progress toward career goals of such employees in order to meet employer requirements related to job openings and career advancements that support economic self-sufficiency;
- 2) Contributes to the field of workforce development, human resources, training and development, or a core program function; or
- 3) The Local WDB recognizes for valuable contributions in education or workforce development related fields.
- 10.3.4. An individual with a barrier to employment is a member of one or more of the following populations:
  - 1) Displaced homemakers.
  - 2) Low-income individuals.
  - 3) Indians, Alaska Natives, and native Hawaiians, as such terms are defined in WIOA section 166.
  - 4) Individuals with disabilities, including youth who are individuals with disabilities.
  - 5) Older individuals.
  - 6) Ex-offenders.
  - 7) Homeless individuals.
  - 8) Youth who are in or have aged out of the foster care system.
  - 9) Individuals are English language learners, individuals who have low levels of literacy, and individuals facing substantial cultural barriers.
  - 10) Eligible migrant and seasonal farmworkers, as defined in WIOA section 167(i).
  - 11) Individuals within two years of exhausting lifetime eligibility under part A of title IV of the Social Security Act (42 U.S.C. § 601 *et seq.*).
  - 12) Single parents (including single pregnant women).
  - 13) Long-term unemployed individuals.
  - 14) Such other groups as the Governor determines to have barriers to employment.

## 10.4. Organization(s) Serving Youth.

The Local WDB's workforce representatives may include one or more representatives of organizations that have demonstrated experience and expertise in addressing the employment, training, or education needs of eligible youth, including in-school and out-of-school youth.

## 11. Representatives of the One-Stop Delivery System.

The Local WDB must include members who are representatives of the local one-stop delivery system.

## 11.1. State Employment Services Office.

- 11.1.1. Each Local WDB must have at least one representative of the State Employment Service office under the Wagner-Peyser Act.
- 11.1.2. An IWD Operations Manager will satisfy this membership requirement.

#### 11.2. Vocational Rehabilitation.

- 11.2.1. Each Local WDB must have at least one representative of the State programs carried out under Title I of the Rehab Act (other than section 112 or part C of that Title).
- 11.2.2. Iowa has two such programs: one administered by Iowa Vocational Rehabilitation Services (IVRS) and one administered by the Iowa Department for the Blind (IDB).
- 11.2.3. Where possible, a Local WDB may have a representative of both IVRS and IDB.
- 11.2.4. Where having representatives of both IVRS and IDB is not possible, the Vocational Rehabilitation representative for a Local WDB must be chosen from among those nominated by IVRS and IDB. IVRS and IDB may elect to submit a joint nomination.

## 11.3. Eligible Provider of Adult Education and Literacy Activities.

- 11.3.1. Each Local WDB must have at least one representative of an entity that is an eligible provider administering of adult education and literacy activities under WIOA Title II.
- 11.3.2. If there is more than one entity that qualifies as an eligible provider administering adult education and literacy activities under WIOA Title II within a region or local area, nominations must be solicited from those particular entities.

## 12. Higher Education and Economic Development.

## 12.1. Institution of Higher Education.

- 12.1.1. Each Local WDB must have at least one representative from an institution of higher education providing workforce investment activities, including but not limited to community colleges.
- 12.1.2. When there is more than one institution of higher education providing workforce investment activities in a region or local area, nominations must be solicited from those particular entities.

## 12.2. Economic and Community Development.

- 12.2.1. Each Local WDB must have at least one representative of an economic and community development entity.
- 12.2.2. When there is more than one economic and community development entity in a region or local area, nominations must be solicited from those particular entities.

## 13. Optional Members.

The membership of each Local WDB may include representatives of other appropriate entities in the region, including:

- 13.1. Entities administering education and training activities who represent local educational agencies or community-based organizations with demonstrated expertise in addressing the education or training needs for individuals with barriers to employment.
- 13.2. Governmental and economic and community development entities that represent transportation, housing, and public assistance programs.
- 13.3. Philanthropic organizations that service the region.
- 13.4. Other appropriate representatives as determined by the Chief Elected Official (CEO) Board.

## 14. Gender Balance.

Some members of the Local WDB are excluded when determining whether the Local WDB's membership meets the gender balance requirement in Iowa Code § 69.16A.

## 14.1. Excluded Members.

The gender balance requirement in Iowa Code § 69.16A does not apply to the following representatives of the one-stop delivery system:

- The representative of the Wagner-Peyser Employment Service program under WIOA Title III described in Section 11.1.
- The representative(s) of the Vocational Rehabilitation program under the Rehab Act, as amended by WIOA Title IV described in Section 11.2.

## 14.2. Covered Members.

The gender balance requirement in Iowa Code § 69.16A applies to all other members of the Local WDB, including:

- The representatives of business described in Section 9.
- The representatives of the workforce described in Section 10.
- The representative of an eligible provider administering adult education and family literacy activities under WIOA Title II described in Section 11.3.
- The representatives of higher education and economic development described in Section 12.
- The optional members described in Section 13.

## 14.3. Requirement for Local WDBs.

No more than one-half plus one of the members of the Local WDB listed in Section 14.2 may be of one gender.

## 15. Political Affiliation Limitation.

Some members are excluded when determining whether the Local WDB's membership meets the political affiliation limitation in Iowa Code § 69.16.

#### 15.1. Excluded Members.

The political affiliation limitation in Iowa Code § 69.16 does not apply to the following representatives of the one-stop delivery system:

- The representative of the Wagner-Peyser Employment Service program under WIOA Title III.
- The representative(s) of the Vocational Rehabilitation program under the Rehab Act, as amended by WIOA Title IV.

#### 15.2. Covered Members.

The political affiliation limitation in Iowa Code § 69.16 applies to all other members of the Local WDB, including:

- The representatives of business described in Section 9.
- The representatives of the workforce described in Section 10.
- The representative of an eligible provider administering adult education and family literacy activities under WIOA Title II described in Section 11.3.
- The representatives of higher education and economic development described in Section 12.
- The optional members described in Section 13.

## 15.3. Requirement for Local WDBs.

No more than one-half plus one of the members of the Local WDB listed in Section 15.2 may be members of one political party.

## 16. Nomination Requirements.

- 16.1. Each business representative must be appointed from among individuals who are nominated by local business organizations and business trade associations such as the Employers' Council of Iowa (ECI) or a Chamber of Commerce.
- 16.2. Each representative of a labor organization must be appointed from among individuals who are nominated by local labor organizations.
- 16.3. If there is more than one entity that qualifies as an eligible training provider administering adult education and literacy activities under WIOA Title II within a region or local area, nominations must be solicited from those particular entities.
- 16.4. If the Local WDB has only one representative of a Vocational Rehabilitation program authorized under Title I of the Rehab Act, nominations must be solicited from IVRS and IDB. IVRS and IDB may elect to make a joint nomination.

## 17. Appointment Process.

- 17.1. All candidates for appointment or re-appointment must complete an application to serve on the Local WDB and submit the completed application to the CEO Board for consideration.
- 17.2. The CEO Board must review the application and vote on whether to appoint the applicant to serve on the Local WDB.

- 17.3. If the CEO Boards to appoint an applicant to the Local WDB, the CEO Board must send to Iowa Workforce Development (IWD) within ten (10) days of the appointment all of the following:
  - 17.3.1. The application for the appointee that is completed as required respectively by both the appointee and the chairperson of the CEO Board;
  - 17.3.2. The completed Oath of Office for the new appointee; and
  - 17.3.3. An updated roster matrix for the Local WDB reflecting the new appointment. Note: If the CEO Board makes more than one appointment at a time, the CEO Board may include one updated roster matrix that reflects all new appointments.
- 17.4. Please send the above documents to IWD to the individual designated by the agency.
- 17.5. IWD will file the completed Oath of Office with the Secretary of State.
- 17.6. Once the Oath of Office has been filed, a Certificate of Appointment will be issued by IWD reflecting the appointment and showing the term dates. The Certificate will be sent to the new member of the Local WDB.

## TABLE A: LOCAL WDB MEMBERSHIP REQUIREMENTS

#### **Business: Majority**

- At least two representatives must be from small businesses
- Business must be in an in-demand industry sector and/or have in-demand occupations
- Representative must have optimum policy-making or ultimate hiring authority for the business
- Representatives must be appointed from a list of individuals nominated by local business groups such as the ECI or Chamber of Commerce
- See Section 9 of the Guidance for the full details

#### Workforce: At Least 20%

- At least two must be representatives of labor organizations, who are appointed from a list of individuals nominated by local labor organizations
- At least one must be a representative of a joint labor-management Registered Apprenticeship program
- Others may be representatives from community-based organizations with experience and expertise in the field of workforce development
- See Section 10 of the Guidance for the full details

## One-Stop Delivery System

- One IWD operations manager at the local IowaWORKS field office, representing the Wagner-Peyser Employment Service Program under WIOA Title III
- One representative of an entity that is an eligible provider of Adult Education and Family Literacy Act activities under WIOA Title II
- At least one representative of a Vocational Rehabilitation program under WIOA Title IV, nominated by IVRS and IDB
- These members are excluded from the gender balance requirement and political affiliation limitation under Iowa Code chapter 69
- See Section 11 of the Guidance for the full details

#### Higher Education and Economic Development

- At least one representative of an institution of higher education providing workforce investment activities, including community colleges
- At least one representative of an economic and community development entity
- See Section 12 of the Guidance for the full details

#### Optional

A Local WDB may include other members such as representatives of:

- Entities administering education and training activities who represent local educational agencies or community-based organizations with demonstrated expertise in addressing the education or training needs for individuals with barriers to employment
- Governmental and economic and community development entities that represent transportation, housing, and public assistance programs
- Philanthropic organizations service the region
- Other appropriate representatives as determined by the Chief Elected Official Board
- See Section 13 of the Guidance for the full details



# Local Workforce Development Board Application to Serve

70-5050 (05/18)

## **Instructions:**

- Provide all of the requested information.
- Print clearly or type.
- Use additional sheets of paper as necessary.
- The entire application must be completed and signed for consideration.
- You may also provide an up-to-date résumé with the completed application.
- All board nominees must complete this application, regardless of whether they are an incumbent member seeking reappointment.

Chief Elected Official Certification					
This certification section must be filled out and signed by the Chief Elected Official Board Chairperson.					
The Region Chief Elected Official Board has reviewed this individual's application.					
		ndividual to serve on our Regior cable membership criteria to re			
☐ Business ☐	Community-Based Organizatio	n   Adult Education and Literacy	□ Workforce Services		
☐ Labor Organization ☐	Economic Development Entity	☐ Vocational Rehabilitation	☐ City Official		
☐ School District ☐	Community College	☐ County Elected Official	□ Other:		
Signature of Chief Elected Of	ficial Board Chairperson	Date			
	Section I: Perso	onal Information			
Full Name:					
Date of Birth: Gender:		Political Affiliation:			
Race: White or Caucasian  Asian or Pacific Island		<ul><li>□ Black or African-American</li><li>□ Native American or Alaska Native</li><li>□ Other:</li></ul>			
Note:  lowa law requires the membership of all boards to meet gender and political affiliation requirements.  lowa law requires all boards to have minority representation to the extent practicable.					
	Section 2: Cont	act Information			
Street Address:					
City:	County:	State:	ZIP:		
Phone Number:		Email:			

Section 3: Employment or Business Information					
Employer or Business Name:					
Street Address:					
City:	County:		State:		ZIP:
Phone Number:		Fax Number:			
Your Occupation or Job Title:		Industry or	Sector:		
List elected offices held, state-appoint entities. If this information is included		ositions held	l, and po	ositions held with w	orkforce-related
Entity	Position	Dates I	Held	Nature of	Entity's Work
Section 5: Interest in Serving on the Board  Describe in detail why you want to serve on a local workforce development board. If you need additional space, you may complete this section on a separate sheet of paper and attach it to the application.					
	Section 6: Af	firmation	<b>.</b>		
l, the undersigned, hereby affirm t				tion, my résumé,	and any other
documents I have provided is corr					
Signature of Nominee				Date	

#### Iowa Workforce Development National Dislocated Worker Grant

## **Quarterly Narrative Performance Report Template**

\* Report Due Date: Twenty (20) days after the end of each quarter to NDWG@iwd.iowa.gov

## 2019 Floods and Severe Storms Disaster Recovery Employment Program

Program Year: 2020

Quarter End Date: December 31, 2019 Date Report Submitted: January 19, 2020

The information provided in this quarterly narrative progress report will be used to help the Employment and Training Administration (ETA) monitor the progress of the grant and identify promising practices and challenges of the grantee in implementing the grant. The information collected here provides a more comprehensive assessment of the progress of grantees in meeting expected milestones, performance indicators, and program requirements. It also provides additional qualitative information to ETA regarding the activities of grantees as it relates to WIOA implementation or implementation of other discretionary grant programs, timeliness of program deliverables, technical assistance needs, innovative or promising practices in the field, and the use of evaluation for program accountability, assessment, and improvement.

Iowa Workforce Development will compile reports submitted by all subrecipents and provide one comprehensive report to the ETA.

#### **Section I. Summary of Grant Progress.**

- A. This section is an executive summary of grant activities, including planned and actual progress. Grant activities should be aligned with the goals and objectives outlined in your grant Statement of Work (SOW) and ETA approved work plan/timeline. For the current quarter, please include a description of all:
  - services supported by the grant;
  - key activities completed, including partnership development and coordination;
  - performance improvement efforts being undertaken to meet goals for the performance year if projected goals for the quarter are not currently being met; and
  - additional activities performed by both the grantee and any sub-grantees, if applicable.
- B. This update may include additional information about service and training activities and outcomes to supplement the data submitted on the Quarterly Performance Report.

- C. In accordance with the funding opportunity under which the grant was awarded, grantees that are providing supportive services and specialized participant services, should include:
  - a description of the type(s) of services offered in the quarter,
  - how they were delivered, and
  - how they contributed to a participant's ability to fully participate in grant-funded activities.
- D. Those grantees who have no changes to report on the above items relative to previous reports should indicate so, in addition to indicating the reason for their lack of changes.

## **Subrecipent Response - Section I**

- A. We continued the grant work that officially started when we received the signed copy of the grant on 9/5/19. During the quarterly reporting period, October 1, 2019 to December 31, 2019, we were able to start working on the projects outlined. October 1 is the fall deadline for laying gravel on the roads, however they were given gravel from the Windmill company that needed to be moved to the counties land to be held for use in the spring when they can put it on the roads. One individual started DREP employment on October 24, 2019 and the other two started on October 25, 2019. The start of employment was the safety training as outlined in the DREP Manual.
- B. We have met with the GAP Coordinator to streamline the referral process for potential funding for training for individuals that will need CDL training. We did not utilize this resource during the reporting period, however it is important to note that it is already established.
- C. Local career planners have followed the established process of referring individuals for DREP employment. Flyers created during the last quarter continue to be used to market the positions, updates are provided for the AJC staff in morning meetings. We did request that AJC staff not discuss the Supervisor position with potential applicants because every referral has had perceived that they would be the supervisor and this has caused some difficulty. The supervisor position, is one that we appreciate the input of the Franklin County employees input on. A reminder was provided regarding the driving charges and criminal history restrictions that the Franklin County DREP positions have. Due to the nature of the work, referrals that have significant driving or criminal charges are not appropriate. Encouragement was given to have this conversation during career planning, as not to get the potential participants hopes up for these positions.
- D. The initial goal decided on with Franklin County was that we would attempt to find a supervisor first so that they could work for approximately two weeks prior to bringing the other positions on. Several potential supervisors were taken to Franklin County to meet with the supervisor for Franklin County. The Franklin County Supervisor did not approve of any of the applicants. One of the applicants we were able to convince

Franklin County to allow one participant to try it on a temporary basis and then make a decision. The participant was ready to go and Safety Training was scheduled when the participant was offered a permanent position elsewhere and he accepted that position and did not end up starting. At this time, because of the difficulty finding this position holding up progress that is time limited due to the weather, we discussed with Franklin County getting the drivers that we had ready going. They approved them starting without an onsite supervisor. Vickie Pralle, Employment Training Specialist (ETS) will provide more support on-site than initially planned until we can get a supervisor going.

E. Initially participants with an existing CDL are being sought due to the winter weather timeline. Although gravel can not be distributed on the roads after October 1, 2019 they have the opportunity to haul gravel that will be used in the spring to the holding area and they are cleaning, restructuring and recovering the ditches. The length of time the training will take will likely extend into winter weather. Those that are in need of CDL training are still being worked with and referred to training, however, they are being told that they will likely not have an opportunity to work until Spring. Career services will be offered during the interim and if they are still a dislocated worker in the spring they will have the opportunity to work for the grant project.

During the reporting period, the ETS met with three additional potential referrals. One individual was eliminated for this particular opportunity because they would not qualify for a CDL due to several criminal charges, previous and ongoing. Other WIOA Title I DW services were offered and declined. Another individual that was referred by a career planner had a significant background with driving offenses so was not eligible for a CDL, referrals such as these continue. One individual that was referred, has a CDL and has followed through with the application and eligibility process. One individual we are working with meets the requirements of Dislocated Worker Category 2 per the DREP Manual. However, the IowaWORKS system does not currently allow enrollment of this category. Guidance was requested on how to enroll the individual. The challenges this presented took an extended time to identify and maneuver. By the time GEO Solutions assisted and provided a solution it was too late for this individual to begin working due to the winter weather. Overall, we had three participants working and one more enrolled that was not able to start due to the complication with the system to enroll. Work ended 12/15/2019 for the winter and will resume in the spring, tentatively planned for April 1, 2020.

- F. DREP employment services were provided during the reporting period, in addition to enrollment and eligibility services. They were delivered by the ETS for the NDWG and they contributed to the participants being able to become eligible for services to participate in the grant opportunity. In addition the participants in DREP employment services were able to earn significant wages.
- G. The grant continues to be in it's beginning stages, having a small number of participant be able to work during this quarter allowed us to identify and work through difficulties

with the process. Every attempt to modify the process to improve the experience for the participants has been made by all involved. We hope to have a full crew ready for April 1, 2020.

## **Section II. Progress of Grant Timeline.**

- A. Provide any updates for the progress of the ETA approved grant timeline/work plan, including program activities, key deliverables and products available this quarter and in future quarters for broad dissemination to the workforce system, if applicable. This includes identifying products and deliverables available for broad distribution via ETA-hosted web sites and other communication vehicles.
- B. Utilize the timeline in the grant's SOW to identify all major program activities and training for the reporting quarter. The timeline will paint a picture of project flow that includes start and end dates, schedule of activities, and projected outcomes. It is important that the timeline be updated each quarter noting the actual date of each activity's completion as accomplished.
- C. The following items will be assessed during the progress of the grant: project goals, benchmarks, milestones, special events, important deadlines, and deliverables.
- D. Include any challenges or concerns the project has encountered that may have affected or slowed grant progress of the timeline/work plan and how the project intends to resolve them.
- E. Describe the next steps or key areas of emphases planned for the project in the next quarter.
- F. Also use this section to collect additional information that details the status of capacity building activities and/or the development of deliverables occurring under the grant (if applicable), highlighting those that have been completed, and assessing how well the capacity building strategies of the program are meeting the training needs of the targeted industries through previously identified impact measures. Grantees who have nothing to report should indicate so.

## **Subrecipent Response- Section II**

A. Getting individuals enrolled and working has proven to be the biggest challenge. We did not meet that goal of securing all positions during the reporting period. However, other activities related to this, such as hauling rock that will be used in the spring allowed individuals to work beyond October 1. Three participants worked for a brief time in October, all of November and December. During the winter months we will be recruiting and providing CDL training so that we have a full crew to provide Franklin County with in the spring. We are hoping to promote

the opportunity through the local radio station and through local websites and newspapers. An add was placed in the paper during this reporting period.

- B. Program activities were completed at a reduced level during this reporting period due to the contract being received in the last month of the last quarter. Initial activities started immediately and recruitment began, allowing for enrollment, eligibility and employment to be completed for three participants. Processes have been established and we are working on getting individuals enrolled. Expected duration of project is 18 months. Supportive services were utilized to assist one individual with rent during the transition period from receiving UI benefits and getting his first paycheck. Clothing was also purchased for participants.
- C. Our goal was to have a supervisor enrolled and working by October 1, however, we did not make that goal. Due to the nature of the supervisor position, it needs to be a specific individual and Franklin County personnel would like input into the individual working in this position. This has made filling this position a challenge. We will continue to find the right candidate but have revised the plan of having the supervisor start prior to other positions due to the need of getting individuals working. We were able to provide the county with three individuals to assist with removal of gravel from the wind mill sites to holding sites for the county. Having workers without an on-site supervisor was not ideal and some co-worker issues arose that could have been prevented if an on-site supervisor was there. These were handled by the ETS and did not impact productivity for Franklin County.
- D. Challenges that we have encountered are that individuals have not followed through after the application process has started. The new WIOA application process is lengthy and time consuming so it does require commitment on the participant's part. It often requires multiple visits to complete the application and eligibility process. The time and multiple visits will continue to be an issue and we will likely continue to lose some individuals in the time it takes to determine eligibility. Those that will need training will likely remain more patient with the process as they will be receiving the training assistance.

The challenge of not being able to enroll someone that was eligible for the DREP grant work because of our software system, did delay participant for an individual for a significant period of time. Constant communication with the individual was made and if his circumstances do not change before spring he will likely utilize the DREP employment services.

Healthworks (MercyOne) continues to be a challenge. They have sent the results to other individuals at NIACC that they have accounts for which delays the time that we can get them started. For some unknown reason there process is very complicated and they have involved numerous individuals in trying to set up an account to bill and report results that delayed the testing process by about two weeks. Efforts were made to rectify this on NIACC's side but to no avail. It appears

to be different with every individual that goes there. Continual attempts to improve this have been unsuccessful. The billing for services has been also randomly distributed which delays the ability to pay them, especially in their 14 day due date. Conversations with them to also improve this process have failed as well because no change has been noticed.

Another challenge faced by the participants during this reporting period was when work was done and needing to file an unemployment claim. They filed, stating that NIACC was the last place they worked, as they are supposed to, and NIACC put that this is a training program through DREP and this appeared to have lengthened the amount of time it took for their benefits to be reinstated. This was very frustrating to the participants.

- E. The next steps, as we prepare to go into the winter are to provide job search and placement services for those individuals that are working now or preparing to work now and will not have work during the winter months. We will also continue to recruit and train those that do not have CDLs so that we have a full crew ready in the spring. We also plan to do outreach with local businesses that need individuals with a CDL to become their job ready pipeline so that as individuals end their opportunity with us, they have a potential employment opportunity with other companies in the area. We plan to meet with Franklin County employers first and then expand to those in the surrounding counties. The next quarter/reporting period will likely find us fully into the winter weather so we will not likely achieve a lot of progress on the program activities but hopefully will achieve progress on assisting participants in obtaining the necessary requirements for the positions. At this time, Franklin County is not planning to have work due to the winter weather in the next reporting period, January 1, 2020 to March 31, 2020.
- F. At this time, there is nothing to report on this section.

## Section III. Development and Implementation of Effective Practices and Program Model Strategies.

A. Describe how your program model is working towards/has realized the program's intended purpose as well as the goals/objectives and activities outlined in your grant application and work plan. Examples may include developing and implementing an outreach campaign, designing education and training programs, identifying industry sectors and engaging employers, aligning policies and programs, measuring systems change and performance, developing new or enhancing existing curriculum or industry training, and creating new career assistance tools and resources.

- B. Grantees may also describe any lessons learned and how those lessons learned will be integrated into ongoing grant activities.
- C. Those grantees who have no progress to report on the above items should indicate so.

## **Subrecipent Response- Section III**

- A. At this point, our main goal continues to be to recruit participants to begin working at the spring start. During the winter weather is when we will focus on doing outreach to those individuals that we will have the opportunity to train and build partnerships with potential employers for when the participants complete their time working on the grant.
- B. The biggest lesson learned during this grant reporting period is that it is difficult to recruit individuals for work when we are experiencing winter weather. Receiving the grant near fall has made this a bit more difficult as the unknown timing of winter weather makes this opportunity less desirable for individuals than potentially continuing to receive their unemployment benefits and job seeking. In a future application of this type, I would likely incorporate this type of time delay into it, as we will not likely have a full crew until spring.
- C. Progress so far has been reported.

## **Section IV. Status Update on Match and/or Leveraged Resources** (if applicable).

Please use this section of the narrative to provide an update on the status of all match and/or leveraged resources.

A. Identify any funding needs and sources, and report the cumulative amount of any match and/or leveraged resources provided by the grantee and partners each quarter. Match resources are required resources, from non-Federal funds, that support the allowable grant activities. Only grants with a match requirement should report on match. Leveraged resources are those additional resources the grantee and its partners may be providing to support the implementation of the grants. Leveraged resources may take the form of cash or in-kind donations. Please indicate any new leveraged resources that may be used to sustain the project after the life of the grant, if applicable.

## B. The update may include:

- organizations that contributed the resources;
- ways in which the resources were used during the current quarter;
- cumulative amount of match and/or leveraged resources; and
- type of match and/or leveraged resources contributed to the project.

C. Grantees should indicate if they have no required match or additional leveraged resources on which to report. Please note that both match and leveraged resources must also be reported on the Financial Status Report (ETA-9130) quarterly, if applicable.

## **Subrecipent Response- Section IV**

- A. As this grant does not provide training funds and our region has very limited Dislocated Worker funds due to a high level of dislocated worker events in the local area there is very little monies available for training. Currently all individuals that are interested in this opportunity that requires funding for the CDL training are being referred to GAP to determine eligibility. Any individuals that are not eligible for GAP, alternate funding sources will be explored. Initially the county was going to utilize FEMA resources, however they have chosen to rent their own trucks.
- B. During the reporting period we did not utilize any other funding streams.

## **Section V. Status Update on Strategic Partnership Activities** (if applicable).

The purpose of this section is to describe how the partnership is working together to implement the project and to communicate the dynamic growth and development of the strategic partnership, including cross-agency partnerships. This section is not intended to be a list of every partner meeting or communication, but rather should reflect the results and outcomes from such interactions and their impact on the project. Completing this section of the report allows grantees to reflect critically on their partnerships and contributes to broader discussions among grantees on partnership development and management.

- A. Report the critical aspects of the grant partnership activities, including establishing and maintaining strategic partnerships, during the reporting period.
- B. This section may:
  - discuss how partners have been engaged during the current phase of the project;
  - outline specific roles and contributions of each partner during this quarter;
  - identify any challenges encountered/resolved in the development and management of the partnership; and
  - report new partners that may have been brought into the project or identify any previous partners that may have left the project. Grantees who have nothing to report should indicate so.

## **Subrecipent Response- Section V**

A. The primary partnership to report on during this reporting period is with Franklin County. Franklin County established the activities that they needed assistance on and we are trying to provide the workforce to accomplish those activities.

B. Both Franklin County and NIACC have been engaged in developing the processes for bringing individuals on board. NIACC has been the lead in understanding and meeting the DREP guidelines and Franklin County has been the lead in providing the rules and regulations for the workplace. We have worked together to make sure we are meeting both of these requirements as we bring individuals on board. The main challenges have been that we are all just finding our way through this and since we are just beginning we come upon things that no one had given thought to. We have handled these things well and adjusted the plans and incorporated them into our process going forward.

## Section VI. Status Update on Employer Engagement Strategies.

A key element of the Workforce Innovation and Opportunity Act and affiliated workforce programs is to strengthen employer engagement in the workforce system and to ensure employers have an active role in workforce system activities. The purpose of this section is to share information related to promising practices and strategies that have strengthened existing employer partnerships.

- A. Report the efforts that have been undertaken to receive feedback from local area employers to identify their employee pipeline needs and engage local employers to interview, assess, train, and/or hire program participants. Examples may include:
  - increased employer involvement including employers serving as mentors,
  - program staff and employers identifying ways to encourage continuous improvement to hire program participants;
  - new employer partnerships (e.g., increased number of employers); and
  - positive employment outcomes for program participants (e.g., employers support the hiring and advancement of program participants).

## **Subrecipent Response- Section VI**

A. Initial planning has been discussed regarding engaging the employers in a "Meet and Greet" type of event to discuss the opportunity for partnering. We have discussed the desire to meet with Franklin County employers first and then have a separate meeting for those employers outside of Franklin County to provide them with the same opportunity. Our goal is to learn from them what they need and want in an individual with a CDL and to identify ways that we can provide them with a job ready pipeline of indivduals when they complete their time with the grant. These discussions have been preliminary and will likely progress in the next couple of months as we have down time with the participants. It was determined that this would be a focus for the January 1-March 31 quarter.

## Section VII. Key Issues and Technical Assistance Needs.

- A. Summarize significant opportunities, issues, or challenges (such as under-enrollment) encountered during the quarter and any resolution of issues and challenges identified in previous quarters. Furthermore, describe actions taken or plans to address issues,
- B. Describe questions you have for ETA, as well any technical assistance needs.
- C. Grantees who have nothing to report should indicate so.

## **Subrecipent Response- Section VII**

- A. One of the greatest opportunities is to be involved locally in Franklin County, as we have secured a local office for minimal rent, which will assist us in serving individuals efficiently and effectively while working on the grant. The biggest challenge has been finding individuals that were dislocated workers that already had a CDL due to the time constraint of impending winter weather. Going forward we will not have to focus primarily on those that already have the CDL, but can focus on those that would like training, however, the lack of Dislocated Worker funds available is a concern for our local area as well. The GAP coordinator is confident that she will be able to assist those that are eligible, however, funding those that are not eligible will be a challenge for this local areas budget.
- B. The technical assistance and training that we have been receiving has been excellent. Staff transitions did slow down the ability to receive this in a more timely manner as the new person settled in their role, which is understandable. The issue that had to be elevated to Geo for guidance did take longer than preferred. Overall, the support we are provided is excellent and should continue.

## Section VIII. Significant Activities, Accomplishments, and Success Stories.

This section is intended to provide additional, more in-depth information than the summary section about promising approaches, new processes, and/or lessons learned.

- A. Report on any other significant activities and accomplishments.
- B. Describe in detail promising approaches, innovative processes, lessons learned, and grant- and participant-level success stories in this section each quarter, as appropriate.
- C. Additionally, if appropriate, please highlight one or two grant- or participant-level "success stories" from the grant per quarter, with the participant's express permission (if providing a participant success story).
  - In documenting success stories, please describe:

- o background, problem, issue, or concern prior to project involvement;
- o response or intervention provided by the project;
- o results and outcomes, including who benefited and what changed or improved; and
- evidence of the success, including how the data was obtained and the methods used to measure success.
- D. Grantees can also include promising practices and success stories as additional documents for upload.
- E. Grantees who have nothing to report should indicate so.

## **Subrecipent Response- Section VIII**

- A. We feel our biggest accomplishment during at this time was getting individuals enrolled and made eligible and entered into employment. As we become comfortable in our new system and begin this new program we have the desire to do everything correctly and assist those in need.
- B. A specific success that occurred during this reporting period was the acceptance of an individual from a different ethnic background in the workplace. The work setting in Franklin County did not have much diversity and one of the participants that is Hispanic excellend in his position. The acceptance he experienced was different than any other workplace he has been in. This has motivated him to use the winter break to obtain his HSED and participate in ELL classes.
- C. We hope that the above individual discussed will be a success story to put here in the future.
- D. No uploaded attachment.
- E. Reported above.

#### Section IX. Evidence and Evaluation.

This section is intended to provide information to DOL on how evidence and evaluations are being developed and applied. This information may help DOL to plan for future evaluation needs.

A. Describe how the grantee is using or planning to use data, evidence, and evaluation findings to make improvements to programs and strategies? In this explanation, please include a discussion on accomplishments, strategies being implemented, and any barriers to success.

- B. Please provide an update on participation and status of any evaluations required as part of the funding announcement or award. Please include any requests for technical assistance related to these requirements.
- C. Please include information if the grantee is participating in any studies or evaluations not required as part of the grant award, including any internal evaluations? Please describe the study, any data sources, and whether a third party is managing this project.
- D. As part of the evaluations described above, or as a separate stand-alone data analysis project, is the grant using, or does it have plans or a desire to use, administrative data to better understand the grant program or the population it serves? If so, what data sources has the grant been able to use or planned/desired to use? If so, what research or management questions do/can these data help the grant answer?

## **Subrecipent Response-Section IX**

- A. We have not discussed this yet regarding the opportunity for data analysis.
- B. Technical assistance on this area as a whole would be appreciated so that we have a full understanding of what is expected of us.
- C. We are not participating in any studies or evaluations that are not required as part of the grant award.
- D. We have no identified plans of usage for this data, as of right now.

## **Section X. Additional Information** (if applicable).

A. Provide other grant-specific information considered to be important yet not captured in other sections of the quarterly narrative report. For example, the specific outcomes included in the SOW that are not reflected in the quarterly performance report.

## Subrecipent Response - Section X

A. No additional information as of right now.



# IOWA WIOA ANNUAL REPORT

PROGRAM YEAR 2018

## **Table of Contents**

Executive Summary	4
Progress Made in Achieving the State's Strategic Vision and Goals	5
Future Ready Iowa	5
Integration	6
IowaWORKS Case Management System	6
Disability Access Committee	7
Offender Reentry Standing Committee	7
Waivers	8
Effectiveness in Serving Employers	8
Customer Satisfaction	9
Program Evaluation	10
Work Data Quality Initiative Grant	10
Performance Accountability System	10
Co-Enrollment	10
Common Exit Policy	11
Negotiated Performance Levels	11
Data Validation	11
Program Progress and Results	12
Wagner-Peyser Program	12
Wagner-Peyser Career Services	12
Wagner-Peyser Performance Results	12
Adult Program	13
Adult Program Performance Results	13
Adult Program Accomplishments in PY18	14
Dislocated Worker Program	14

Dislocated Worker Performance Results	14
Dislocated Worker Program Accomplishments	in PY18 <b>15</b>
Rapid Response Activities in PY18	15
Youth Program	15
Youth Program Performance Results	16
Youth Program Accomplishments in PY18	16
Grants	17
Reemployment Systems Integration	17
DOL ETA Region 5 Technical Assistance Grant	17
National Dislocated Worker Grant - Disaster	18
Activities Provided by State Funds	18
Home Base Iowa	18
Offender Reentry Program	19
State General Fund Appropriations	20
Grant for Iowa Disability Benefits Network Website	e <b>21</b>
Program Highlights	21
Jobs for Veterans State Grant (JVSG)	21
Trade Adjustment Assistance Program	22
Registered Apprenticeship	22
PROMISE JOBS	23
Monitor Advocacy System	24
Foreign Labor Certification	24
Work Opportunity Tax Credit	25
Ticket to Work	25
Attachments	26
Attachment 1 - Effectiveness in Serving Employ	vers 26
Attachment 2 - Negotiated Performance Levels	27
Attachment 2 - Wagner Poyser Performance Pe	osults 29

Attachment 4 – WIOA Adult Performance Results	29
Attachment 5 – WIOA Dislocated Worker Performance Results	31
Attachment 6 – Rapid Response Results	33
Attachment 7 – Dislocated Worker Survey for Procter & Gamble	34
Attachment 8 – Dislocated Worker Survey Results Statewide	37
Attachment 9 – WIOA Youth Performance Results	39
Attachment 10 – Jobs for Veterans State Grant	41
Attachment 11 – Trade Adjustment Assistance Performance	42
Attachment 12 – Iowa Workforce Development Delivery System	45
Attachment 13 – Regional Annual Report Narratives	46
Attachment 14 – Laborshed Executive Summary	47
Attachment 15 – Wage Stats	51

## Kim Reynolds, Governor

Adam Gregg, Lt. Governor

Beth Townsend, Director



On behalf of Iowa Workforce Development, I am pleased to submit Iowa's Workforce Innovation and Opportunity Act (WIOA) Annual Statewide Performance Report Narrative for Program Year 2018.



Under Governor Kim Reynolds' leadership and vision for a Future Ready Iowa, Iowa Workforce Development has been a leading partner in advancing Iowa's workforce to obtain education or training beyond high school, while focusing on preparing Iowans for the high-demand jobs of today and the future.

With historically low unemployment rates, we remain committed to serve lowans with barriers to employment and equip businesses with the skilled labor force they need. One of the most notable accomplishments this year was the launch of our new, modernized case management system, lowaWORKS. This system improves services and accessibility for job seekers and employers alike, while ensuring the integrity of our programs and services. lowa Workforce Development further committed to WIOA implementation as our number one priority by establishing a WIOA System Transformation and Realignment Project,

which encompasses comprehensive training and implementation of WIOA key provisions for stakeholder groups within the workforce system. This commitment will bring lowa into compliance, while allowing us to continue to provide the best services to lowans.

This report highlights progress at the regional and state levels, in addition to programmatic progress and results, which showcases our improved delivery of services and outcomes throughout the state.

We look forward to building upon the accomplishments of Program Year 2018, and we appreciate your support of Iowa Workforce Development's vision to create, enable and sustain the most future ready workforce in the nation.

Respectfully,

Beth Townsend

Director

### **Progress Made in Achieving the State's Strategic Vision and Goals**

### **Future Ready Iowa**

The Future Ready Iowa Act was unanimously passed in 2018 as were the over \$20 million in appropriations in 2019. Future Ready Iowa provides the framework that will guide the development of Iowa's skilled workforce. The goal of the program is that 70 percent of Iowa's workforce will have post-secondary education, training or a credential of value by 2025. Future Ready Iowa recognizes the reality that in today's knowledge-based global economy, post-secondary education or training school is the new minimum to earn a living wage.

The act creates the Last-Dollar Scholarship Program that pays the cost of tuition and fees less any non-repayable financial aid, up to an associate degree, at any community college in high demand occupations. The Iowa Legislature appropriated \$13 million for this program and \$6.8 million has been awarded to over 5800 Iowans in the 2019 fall semester.

The Future Ready Iowa Grant provided \$1 million to pay adults to return to complete a bachelor's degree in a high demand occupation. Adults must have half of the necessary credits and are provided a \$3,500 stipend to defray associated costs or tuition and fees.

As part of the development of the Future Ready Iowa Act, the Future Ready Iowa Alliance recognized that the key to success of the program depended upon collaborative work at the grassroots level. Local groups and employers needed to work together to identify local needs and create innovative programs to solve those local needs. To incentivize this work, the act created the Employer Innovation Fund. The program is unique to Iowa and was funded with \$1.2 million in 2019. The program provides matching grants to employers and non-profit groups that create innovative ways to solve local workforce needs beyond the cost of tuition and fees. Eligible programs include non-credit and for-credit postsecondary credentials leading to high-demand jobs in the state or in their local area that are not on the state high demand occupation list. Grantees include employers, employer groups, nonprofits and educators working together to receive a state match to privately raised or donated funds to carry out the programs. Examples of qualifying programs include programs that address barriers Iowans often face when trying to complete post-secondary training such as child care, transportation or equipment. Multiple rounds of funding were held in 2019 and as of December 3, 2019, over \$900,000 has been awarded. A final round will take place in December.

The act also created the Future Ready Iowa Summer Youth Intern Pilot Program and funded it at \$250,000. Grantees are organizations that sponsor youth internship programs targeting low-income or at-risk students. Pilot programs were hosted in 2019 and focused on helping students develop soft skills necessary to be successful in any workplace combined with the opportunity to explore different career pathways, while participating in a paid internship program. Three organizations offered pilot programs with this funding serving 113 participants, ages 14-21, who all successfully completed the programs.

In support of educating employers, educators and lowans about the Future Ready Iowa Act, Iowa Workforce Development and its stakeholders such as the Department of Education, the Iowa Business Council and the Iowa Association of Business and Industry, held 18 full day summits in the fall of 2018 and 34 employer summits in the fall of 2019 that were attended cumulatively by over four thousand Iowans. Over the course of the summits, employers and educators learned about new ways to work together to create a skilled workforce as well as how the Future Ready Iowa Act could be leveraged to help them in their efforts. These summits over the past two years, confirmed the Future Ready Iowa Act as a key strategy toward achieving the goals and vision described in Iowa's Unified State Plan and the goals and objectives of WIOA legislation. Bipartisan support of Future Ready Iowa ensures the momentum will continue into the coming years and will assist Iowa in successfully meeting the needs of job seekers and employers throughout the state.

To find more information about Future Ready Iowa, please visit www.futurereadyiowa.gov

### **Integration**

All IowaWORKS Centers provide individuals with high-quality, career, training, employment, and supportive services that they need to obtain and maintain gainful employment to support their families; and to help businesses find skilled workers and access to quality workforce solutions to overcome the challenges of recruiting, retaining, and developing talent for the regional economy. Services are facilitated by an integrated partnership of six core programs: Title I Adult, Dislocated Worker, and Youth programs; Title II Adult Education and Family Literacy Act (AEFLA) program; Title III Wagner-Peyser Act Employment Service (ES) program; and Title IV Vocational Rehabilitation. All IowaWORKS team members collaborate to create a seamless customer-focused integrated delivery system.

To solidify integrated services with our Iowa WORKS core partners, we invited Workforce Innovation Technical Assistance Center (WINTAC) to engage core partner leadership teams in a discussion regarding WIOA integration. Following the training, AJC partners met with their teams to discuss the strategies that WINTAC discussed. AJC team members (Title I, III and IV) met and completed the Integration Continuum, assessing their current level of engagement among the core partners. Following the assessment, teams discussed the outcomes of the assessments, identified opportunities to strengthen or improve partnerships, and developed short-term and long-term goals for ongoing evaluation for informing, shaping and measuring efforts and outcomes. This provided a renewed focus on how core partners work together to deliver services in the AJCs.

### Iowa WORKS Case Management System

Iowa Workforce Development (IWD) launched the new Iowa WORKS online employment services system on June 3, 2019. Iowa WORKS provides a variety of employment resources, tools and services to meet the needs of job seekers, employers and staff members.

IWD modernized the case management system to align with the key principles of WIOA, including streamlining employment resources and improving accessibility. IowaWORKS is a

customer-centric program that makes it easier to navigate Iowa's employment services. Key Iowa WORKS features include:

- Individual user portfolio
- Assisted job search
- Resume and letter builder
- Virtual recruiter
- · Advanced skills matching

Iowa WORKS combined several legacy systems into one case management system, allowing Iowa to streamline performance reporting and monitor programs more efficiently.

For more information about the new system, visit <a href="www.lowaWORKS.gov">www.lowaWORKS.gov</a>.

### **Disability Access Committee**

Recognizing the emphasis in WIOA guidance for an employment system that is fully inclusive of and responsive to people with disabilities, the State Workforce Development Board (SWDB) and Core Programs established the Disability Access Committee. The committee has representation from required and core WIOA partners. The Disability Access Standing Committee's mission is to address issues relating to providing workforce services to individuals with disabilities. The Committee advises the SWDB regarding the State Plan along with strategies to effectively include individuals with disabilities in employment services and in the state's labor pool.

Under the committee's guidance, each Local Workforce Development Board was tasked with creating a Local Disability Access Committee replicating the committee and activity in local areas that respond to the Local Workforce Development Boards. These local committees have the same structure and similar charges while being supported by the collaborative representatives of the core partners at the state level. The State Disability Access Committee provides direction, guidance, and technical assistance to the Local Disability Access Committees to help meet the goals of the statewide initiative.

The Local Disability Access Committees completed a local physical accessibility assessment of the American Job Centers (AJCs) across the state. Based on the assessment results an American Disability Act (ADA) Transition Plan was developed. The transition plans were implemented to remove physical barriers to increase accessibility and meet the physical accessibility requirement under the ADA, WIOA, and the Iowa Civil Rights Commission (ICRC). Transition plans are available for review on the <a href="State Workforce Development Boards">State Workforce Development Boards</a> website.

### **Offender Reentry Standing Committee**

The IWD Board established the Offender Reentry Standing Committee to support and improve the partnership between IWD and the Iowa Department of Corrections and engage stakeholders across Iowa in an effort to coordinate services, find best practices and educate employers. Supporting this work and partnership, IWD has placed four Workforce Advisors, located in Mitchellville, Newton, Rockwell City and Mount Pleasant correctional facilities to begin to bridge the gap with individuals preparing to release. They also network with employers

to address the barriers they may have in hiring ex-offenders. Each of the participants in the program completes the National Career Readiness Certification (NCRC) and engage in WIOA supportive services, from reportable individual to career services through enrollment into Wagner-Peyser.

Additionally, IWD has been invited by the Iowa Collaboration for Youth Development (ICYD) to be part of a coordinated multi-systemic approach to create a comprehensive reentry system and plan via a statewide Juvenile Reentry Systems task force (JReS). The ICYD Council includes directors or chief administrators of 11 youth-serving state agencies, representing the Executive and Judicial Branches of state government, all with decision-making authority.

### Waivers

In October 2018, with input from workforce system partners, IWD applied for several waiver requests related to Eligible Training Providers and the One-Stop Operator. In January 2019, the following waiver requests were approved through June 30, 2020:

**Request:** Waiver of the obligation of eligible training providers (ETPs) to collect and report performance data on all students in a training program at WIOA sections 116(d)(4)(A) and (B) 122(d)(2)(A) and 20 CFR 677.230(a)(4) and (5) and 20 CFR 680.430(b)(5).

**Request:** Waiver of the requirement at WIOA Section 121(d)(2)(B) that the one-stop operator be "located in the local area."

These waivers allow for greater flexibility under WIOA and relieves undue burden on training providers to ensure a robust ETP list that facilitates consumer choice.

IWD will report on the progress and outcomes of these waivers in the PY19 annual report, after the waivers have been in effect for a full program year.

### **Effectiveness in Serving Employers**

During PY18, the WIOA core partners, along with IWD's Labor Market Information (LMI) Division, gathered data as a core partner team for measuring effectiveness in serving employers across the state. Iowa measures Employer Penetration Rate and Repeat Business Customer Rate.

The previous case management system was used to collect the data for Title I and Title III programs. Because core partners at Adult Education, Vocational Rehabilitation, and the Department for the Blind did not use the same case management system, the development of an external data collection tool allowed the partners to collect and report on these measures.

PY18 data for Employer Penetration Rate was 10.2%, an increase from 7.60% reported in PY17. Conversely, PY18 data for Repeat Business Customers Rate is 23.1%, in PY17 it was 24.8%. We attribute this 1.7% decrease to lowa's concerted efforts to increase RA opportunities across the state with new businesses and our incredibly low unemployment rate.

See Attachment 7 - Effectiveness in Serving Employers.

Iowa continues to integrate our business service teams with all core partners in hopes to increase employer satisfaction and decrease duplication of services. We have a Business Marketing Specialist covering each of our AJCs who provides high level services to employers across the state. These Business Marketing Specialists are assisting with developing Registered Apprenticeship programs as well as helping businesses solve critical HR related issues to include best practices for hiring underrepresented populations.

Additionally, our Business Engagement Career Planners meet one on one with "work ready" customers who have expressed interest in receiving additional assistance with finding meaningful employment. These career planners facilitate mock interviews and job developments for these work ready participants.

### **Customer Satisfaction**

Surveys were delivered electronically to increase customer responses. The IWD Workforce Services Division worked with the LMI Division to create the survey, gather results and analyze the data. For PY18, emails were sent to individuals and employers with a link to complete the customer satisfaction survey via GovDelivery.

The customer survey was emailed to 65,674 customers, of which 97% were verified delivered (63,483). We received 2,814 responses for a response rate of 4% with a 99% confidence level, and the margin of error 2.3774+/-. In comparison in PY17, we sent out 60,443 with 1,470 responses for a response rate of 2.43%. On June 4, 2019, lowa implemented a new case management system which will allow us to receive customer satisfaction feedback on a more regular basis; the surveys were only sent out once per year.

For PY18, we increased the questions from 3 to 8 to obtain a better understanding of what services are being accessed and method that individuals are accessing those services. Responses were provided by selecting a range of one through five, with the higher numbers representing higher satisfaction.

A similar survey was sent to 4,636 lowa employers, of which 89% were verified delivered. We received 586 responses for a response rate of 14% with a 90% confidence level, and the margin of error 3.14. For PY18, we increased the questions from 3 to 7 to obtain a better understanding of what services are being accessed and method that employers are accessing those services. Responses were provided by selecting a range of one through five, with the higher numbers representing higher satisfaction.

For the customer satisfaction surveys, the Workforce Services Division will continue collaboration with not only the LMI Division and the AJC Division to increase survey participation in PY19.

lowa recognizes the importance of customer satisfaction. In April of 2019, the lowa WORKS leadership team provided onsite customer engagement training to all AJC team members and introduced a new standard operating procedure to be implemented during the new program year.

### **Program Evaluation**

### **Work Data Quality Initiative Grant**

IWD was awarded a U.S. Department of Labor (U.S. DOL) Workforce Data Quality Initiative Grant totaling \$997,890. The grant period began July 1, 2017 and will conclude June 30, 2020. Grant funds are being used to create a new web-based Iowa Department of Education (IDE) community college student reporting data system, Iowa WebMIS. The new system will allow each community college to upload their student record data for credit and non-credit course data to IDE. Local and industry credentials have been incorporated into the system through program master catalogs. The expansion of the data element collection will allow IDE and IWD to further improve reporting and analysis of community college program student outcomes.

The system will provide instant feedback to the community colleges regarding data validity and real time quality assurance (credit, noncredit programs). This much-needed functionality will ensure data submissions are clean and structured appropriately, drastically reducing IDE staff time spent on data quality. Community college staff will receive notifications when reporting deadlines have been exceeded. Other functions included in the new reporting system include: notifications/announcements, an activity dashboard, course repository, and historical aggregate reports.

The Iowa WebMIS system has been built and will enter the testing stage of implementation in PY19. Trial data has been submitted by two individual community colleges. IDE began training community college staff at Iowa's fifteen community colleges on how to effectively use this new and improved data system. Technical assistance is expected to continue after the live Iowa WebMIS version is available in PY19.

Once completed, IWD and IDE will expand the community college and workforce development programs they are able to provide employment outcomes for with more accurate student data. Iowa's WebMIS will also be used to provide IWD with the necessary WIOA eligible training provider performance reporting participant data. Along with required reporting, the refined data and additional data elements will allow Iowa Workforce Development and Iowa Department of Education to give students, parents, job seekers, and stakeholders the detailed information they need when making education/training, career, and policy decisions.

Additionally, IWD has identified an internal workgroup to further develop WIOA evaluation activities in Iowa. This team will utilize the Evaluation Toolkit and Evaluation Readiness Assessment (ERA) tool available on Workforce GPS to guide the next steps in this process and ensure compliance with this key component of WIOA.

### **Performance Accountability System**

#### **Co-Enrollment**

As a result of Iowa's integration policy and recognizing the importance of partnering under WIOA to provide seamless service delivery, Iowa demonstrated exceptional co-enrollment through PY18 exceeding co-enrollment rates as follows:

• Wagner-Peyser: 31.3%

• Title I Adult: 99.9%

• Title I Dislocated Worker: 97.2%

• Title I Youth: 95.6%

### **Common Exit Policy**

Under Iowa's common exit policy, WIOA participants who are co-enrolled in more than one of the required programs will exit when the participant has not received participant level services for 90 days from any of the programs in which they are enrolled and when no additional participant level services are scheduled. The date of exit is the last date of service from any of the required programs. The last date of service is established after 90 days have elapsed since the participant last received participant level services from either program and is applied retroactively to the last date of service.

Common exit applies to participants who are co-enrolled in the following programs:

- WIOA Title I Adult
- WIOA Title I Dislocated Worker
- WIOA Title I Youth
- WIOA Title III Wagner-Peyser
- National Dislocated Worker Grants
- Jobs for Veterans State Grant
- Trade Adjustment Assistance Act

### **Negotiated Performance Levels**

See Attachment 2 - WIOA Program Performance Levels PY18 for negotiated and actual performance levels.

#### **Data Validation**

For PY18, lowa invested significant resources to ensure data integrity and validation in preparation of the data conversion to the new case management system. This process varied depending upon the program and was in alignment with the system conversion timeline.

Additionally, data is validated for the Trade Adjustment Assistance Program quarterly by verifying core elements from a random sampling from the PIRL and through the TAADI initiative. WIOA Title I programs, Title III Wagner-Peyser, JVSG, MSFW and Apprenticeship were validated through data integrity checks informally through this process as part of the effort to ensure quality data in conversion.

The state's approach to data validation is being formalized to ensure data integrity is an ongoing priority especially during system conversion and data testing. Draft data validation policy is attached and processes are being finalized. This includes quarterly reviews to monitor for data errors, missing data, out-of-range values and anomalies. Annual data element validation is conducted to ensure the data elements and data in participant records are accurate in order to maintain system integrity, ensure completeness of data and to identify and correct specific issues associated with the reporting process. Iowa's new IowaWORKS case

management system has data validation tools that will be utilized. We anticipate March 1, 2020, for implementation of new data validation policies and procedures.

### **Program Progress and Results**

### **Wagner-Peyser Program**

The Wagner-Peyser program provides services to businesses and job seekers who are United States (U.S.) citizens or are authorized to work in the U.S. The program provides support to Iowa's 15 IowaWORKS locations, two satellite offices and nine expansion offices by funding:

- salaries of staff who provide career and recruiting services
- technology, software and materials used for job search
- workshops for businesses and job seekers
- job fairs and hiring events

Wagner-Peyser funds support services to Migrant and Seasonal Farmworkers and the state job bank.

### **Wagner-Peyser Career Services**

Career services cover a variety of services and activities, including skill and aptitude assessments, career counseling and exploration, job search and placement assistance, resume writing, and interviewing. Staff provide critical services to Veterans and eligible spouses, Unemployment Insurance (UI) claimants, Migrant and Seasonal Farmworkers (MSFWs), as well as individuals facing barriers to employment.

During PY18, over 55,000 individuals received participant-level services, while more than 30,000 individuals utilized self-service. Of those receiving participant level, staff-assisted services, more than 53,000 received career services.

With Iowa's transition to a new case management system at the end of PY18, Wagner-Peyser data accuracy will improve for enrolled participants and reportable individuals. Wagner-Peyser funds support IowaWORKS.gov, the state's labor exchange and case management system. The system links job seekers and employers with the largest job board in the state. More than 455,000 job orders were posted on IowaWORKS.gov in PY18.

### **Wagner-Peyser Performance Results**

lowa's Wagner-Peyser program achieved all negotiated target performance measures for PY18. Reviewing performance from an equity perspective, nearly all racial and ethnic demographic groups exceeded the employment goal of 70.0% for the second quarter after exit, with the exception of American Indian/Alaska Native and More than One Race. All but American Indian/Alaska Indian exceeded the employment goal for fourth quarter after exit (goal of 65%).

See Attachment 3 – Performance Tables for detailed performance results

### **Adult Program**

The WIOA Adult Program serves individuals who are age 18 and older, are entitled to work in the United States, and have met selective service requirements. Priority of service is granted to Veterans and eligible spouses, public assistance recipients and other low-income individuals, as well as individuals who are basic skills deficient, and those with barriers to employment.

The Adult Program tailors career and training services to the individual needs of each participant. Career services cover a wide range of activities, including initial and comprehensive assessment of skills, the development of an individual employment plan, career counseling, financial literacy services, English language acquisition and integrated education and training programs, workforce preparation activities, short-term prevocational services, and job search and placement assistance. Training services include secondary and postsecondary education and training programs, on-the-job training, skill upgrading and retraining, entrepreneurial training, transitional jobs, job readiness training, adult education and literacy activities, and customized training.

The goal of the Adult Program is to improve the occupational skill sets of participants while removing barriers to employment in order to increase employability and self-sufficiency.

### **Adult Program Performance Results**

Iowa's WIOA Adult Program served 16,824 participants during PY18 and 17,950 participants exited from the program. The Adult Program exceeded performance measures for subsidized employment during the second and fourth quarter after exit and median earnings during the second quarter after exit. PY18 was a baseline year for the measurable skill gains performance indicator.

Iowa achieved a reported 51.8% credential attainment rate and did not meet the goal of 66% for PY18 for the Title I Adult Program. Adult credential attainment was negatively impacted due to challenges with conversion of data from a non-WIOA compliant system into the new WIOA-compliant case management system. Credential attainment outcomes were also reflective of policies needing further refinement to be fully WIOA-compliant during the period of performance. Known data conversion issues include:

- lowa's increased emphasis on skill upgrading activities since 2008, not resulting in a credential required to be included in the credential attainment measure in fully WIOA compliant system.
- Participants incorrectly exiting post-conversion.
- Training needs on recording data related to common exit between Trade and WIOA Title
   I programs.
- Legacy outcome data reporting statewide project participants in the incorrect region.
- Exit exclusions converting incorrectly and not being reported.

Policies were updated to allow for the inclusion of skill upgrading although, like on-the-job training and entrepreneurial training, skill upgrading does not result in credential and therefore

automatically impacts states' ability to successfully attain this credential attainment goal. PY18 and PY19 performance negotiations did not factor in a significant number of individuals placed in short-term training (ex: skill upgrading) and not resulting in a credential. Iowa policies were updated to include skill upgrading in credential attainment.

### **Adult Program Accomplishments in PY18**

WIOA Title I Adult policies received a major update during PY18 and Iowa's new case management system launched on June 3, 2019. Standard operating procedures were simultaneously developed to align with policies and the system. Staff received ongoing training and technical assistance to ensure compliance with WIOA and the accurate input of data into the new system. See Attachment 4 – Performance Tables for detailed performance results

### **Dislocated Worker Program**

The Dislocated Worker Program services individuals who have been laid off, have received notice of termination from employment, or meet the other qualifying unemployment conditions. Services include career exploration, resume preparation, skills assessment and testing, job search, online work registration, and online unemployment insurance claims filing. Depending on the needs of an impacted worker group, services can also be planned for a variety of skill building workshops, individualized job search assistance curriculum and individual case management.

lowa's unemployment rate in most counties has maintained an average of 2.5% (often the lowest in the country), but some counties had seasonally adjusted rates below the state average. The status of the state's unemployment level influences Dislocated Worker Program enrollments which reflects a decrease over the last few years. When unemployment is low, businesses seeking to fill open positions are literally waiting outside the door of employers who are closing their doors or laying off employees. Through Rapid Response (RR) planning, local areas can quickly arrange networking events and job fairs which not only assist recruiting businesses, but also the soon-to-be dislocated worker. This contributes to the overall purpose of RR, which is to minimize unemployment and maintain stability for the local economy.

#### **Dislocated Worker Performance Results**

lowa's WIOA Dislocated Worker Program served 653 participants during program year 2018 and 453 participants exited from the program. The Dislocated Worker Program exceeded performance measures for employment second and fourth quarter after exit and median earnings during the second quarter after exit. Employment second quarter was 88.9 percent (placement) and 86.7 percent employment in the 4th quarter (retained).

Iowa achieved a reported 60.8% credential attainment rate and did not meet the goal of 66% for PY18 for the Title I Dislocated Worker Program. However, this met the 90% requirement of the negotiated rate of 59.4%.

### **Dislocated Worker Program Accomplishments in PY18**

The Iowa City area worked with Procter and Gamble prior to the submission of the Worker Adjustment and Retraining Notification Act (WARN) notice and delivered RR ahead of the actual downsizing.

Efficient coordination between the RR and Trade Adjustment Assistance (TAA) Program continues in order to increase submissions of TAA petitions. Involving TAA earlier in the process improved the relationship between the employer and the TAA Program. The employer's response time improved due to increased familiarity with TAA and its benefits to their workers. See Attachment 5 – Performance Tables for detailed performance results

### **Rapid Response Activities in PY18**

Rapid Response (RR) efforts in Iowa continued to play an important part of business engagement. As WARN notices were received, RR staff immediately began working with company officials and local area leadership to organize and deploy RR activities. Iowa legislated employers with any layoff of more than 25 employees to notify the IWD. This state requirement is in addition to the federal requirements of notification of an impact of 50 or greater.

In PY18, Iowa received 80 WARN notices and each one received a contact from State RR staff. Most subsequently received local-level delivery of RR services. There were 39 State-level WARN notices, 28 Federal and at least 13 local-level notices. 38 notices were for plant closings. For WARN notices received in PY18, the number of workers impacted totaled 3,905. Even though the notice was received in PY18, 1,098 of those workers have layoff dates identified in PY19. Therefore, actual layoff numbers for PY18 equaled 2,801.

### See Attachment 6 – Detailed information on Iowa's larger layoff events

The RR Worker Information Meeting (WIMs) were scheduled timely to ensure services reach as many employees as possible. Iowa's Dislocated Worker Survey remained a key component to the WIM. During PY18, Iowa began experimenting with timing of survey distribution to promptly establish services. This does require support by the employer.

An example is this type of unique partnership is the opportunity Procter and Gamble allowed for IWD staff to conduct WIM's and distribute the survey prior to the official layoff. This allowed for advanced planning on services required for this worker group. This re-enforces the importance of collaboration with the community and the importance of building these relationships with the American Job Centers. It allows for layoff aversion to address the needs of the workers prior to layoff.

See Attachment 7 – Dislocated Worker Survey Aggregate Report for Procter and Gamble See Attachment 8 – Statewide Dislocated Worker Survey Results

### **Youth Program**

Iowa's WIOA Title I Youth program connects eligible youth to a continuum of services and activities, aimed at teaching the youth to navigate the appropriate educational and workforce systems based on an established career pathway.

Services are based on the unique needs of each individual participant, and includes, but is not limited to:

- Creating awareness of career opportunities
- Connecting youth's skills, interests and abilities to career opportunities
- Assistance in addressing and overcoming barriers to education and training
- Connection to education, training and work-based learning opportunities
- Support in attaining career goals

To be eligible for WIOA Title I Youth program services, an individual must be:

- Between the ages of 16-24, not attending any school and experiencing a barrier to education or employment; or
- Between the ages of 14-21, attending school, low-income and experiencing a barrier to education or employment.

The goal of the WIOA Title I Youth program is to improve education and training outcomes for young adults in order for them to obtain, and maintain, meaningful self-sufficient employment.

### **Youth Program Performance Results**

Iowa's WIOA Title I Youth program served 654 participants during PY18 and exited 386. Of the 654 youth served in PY18:

- 76% were low-income
- 49% were English language learners, had low levels of literacy or cultural barriers
- 37% were youth of color
- 33% had a disability
- 14% were single parents
- 11% were juvenile offenders
- 6% were homeless or runaways
- 2%were youth in foster care, or who have aged out of the system

The WIOA Title I Youth program exceeded performance measures for subsidized employment during the second and fourth quarter after exit and credential attainment. Median earnings during the second quarter after exit and measurable skill gains was a baseline year.

### **Youth Program Accomplishments in PY18**

WIOA Title I Youth program policies were updated and became effective during PY18 to align with the release of the new case management system in June. Standard operating procedures were also developed to align with policies, and system requirements.

lowa has embraced the emphasis WIOA places on work-based learning and has consequently met the 20 percent work experience requirement for PY18, as set forth by WIOA. Iowa has met this requirement since the enactment of WIOA, with the exception of program year 2015 which was a transition year.

Additionally, Iowa recognizes the significance of serving out-of-school youth who are not engaged in education or employment. The Iowa Title I Youth program remains compliant with meeting the requirement to spend 75 percent of local area funds on out-of-school youth. Iowa has met this requirement since the enactment of WIOA, with the exception of program year 2015 which was a transition year.

See Attachment 9 – Performance Tables for detailed performance results

### **Grants**

### **Reemployment Systems Integration**

Under the Reemployment and Systems Integration Dislocated Worker Grant, Iowa implemented a new comprehensive case management system. This system improved staff efficiency with system automation, reduced the dependency on paper records, improved data security, and reduced the risk of data loss.

With funds from this grant, Iowa was able to purchase the VoS Greeter, which automated the identification of individuals entering the AJC and provides information to AJC leadership in regards to customer flow.

Desktop scanners and signature pads also had a positive impact by greatly increasing staff efficiency and customer service. Having this equipment allows staff to complete verification of eligibility criteria and services in real time, reducing the risk of errors and/or misplaced verification documents. Allowing staff to scan verification documents directly into the case file in real time has increased the quality and accuracy of eligibility determinations for WIOA Title I customers.

### **DOL ETA Region 5 Technical Assistance Grant**

During PY18, IWD received a State-Specific Technical Assistance and Training (TAT) Grant from DOL ETA Region 5. This grant contracted Maher & Maher, the sole-source technical assistance contractor to the U.S. DOL ETA for the implementation of WIOA, to assist IWD accomplish two major tasks:

- Facilitate a meeting of core partner agency staff to review WIOA principles and requirements around collaboration, discuss common visions/goals and identification of areas where partners can improve collaboration
- Review existing WIOA policies, establish a consistent policy development process, and provide feedback on draft WIOA policies

In March 2019, IWD hosted the first Core Partner Joint Policy Meeting, which included policy staff from the state agencies administering WIOA Titles I - IV. this meeting laid the foundation for what has officially become the Core Partner Working Group with the following vision: *The Iowa Core Partner Group openly communicates and collaborates to support the effective implementation of WIOA by connecting the vision of the SWDB with the workforce system.* The work of this group continues today and will be instrumental in establishing WIOA-compliant join policies to shape the workforce system in Iowa.

Beginning in February 2019, IWD policy staff, in collaboration with DOL ETA Region 5 staff and with Maher and Maher's guidance, drafted WIOA-compliant Administration and Governance policies for the first time. These comprehensive policies lay the foundation for governance of the workforce system as a state and local level and will play a pivotal role in the WIOA System Transformation and Realignment project currently underway in Iowa.

### **National Dislocated Worker Grant - Disaster**

lowa experienced significant flooding in the spring. On March 19, 2019, lowa was hit with a major storm system described as a "bomb cyclone", which brought a deluge of rain and melting snow resulting in historic flooding. According to the National Weather Service, the weather pattern in lowa over the last half of the winter and into March featured record snowfall, along with temperatures well above normal. These conditions contributed to a deeper than normal snowpack and a very cold period which produced deep frost depths that prevented snow melt from penetrating the soils. In addition, soil moisture values were extraordinarily high through the winter, which magnified the runoff into streams and rivers. These conditions paired with the strong storm system lifted temperatures warmer than normal and provided widespread rainfall. Within two days, virtually all of the snow pack that existed across lowa melted and added to the widespread 1-3 inches of rain that fell across the Missouri River, severely impacting several communities.

As a result, numerous roads, bridges, and public buildings were severely damaged or destroyed. Flooding caused widespread damage to secondary and states roads along with interstate highway systems. Secondary roads became impassable in many areas as rain and flooding caused ruts so deep that fire and ambulance response was impacted. Rutted roads also limited school bus accessibility. Franklin County alone estimates 700 miles of gravel roads were damaged by the floods. Across the state, initial estimates gathered by local officials indicated 23,540 structures were affected or received minor damage, and 1,201 received major damaged or were destroyed. Hundreds of homes, businesses, state parks, schools, and entire towns were under water due to extended flooding causing multiple communities to completely evacuate.

IWD was awarded a Disaster National Dislocated Worker Grant with an approved funding amount of \$3 million. The State plans to provide temporary jobs to roughly 150 individuals to help assist in the recovery process. Temporary disaster relief jobs will help with the restoration efforts in participating counties through IWD's implementation of lowa's Disaster Relief Employment Program (DREP). Workers will assist with clean-up, demolition, repair, renovation, and/or reconstruction of damaged and destroyed public structures. Workers may also assist with humanitarian efforts in impacted communities. Individuals employed in these temporary jobs will also have access to supportive services to allow participation in the DREP, based on their individual needs.

### **Activities Provided by State Funds**

#### **Home Base Iowa**

Home Base Iowa (HBI) is a one-of-a-kind program that links veterans and transitioning service members with HBI partners and resources. This program helps connect Iowa businesses with qualified veterans looking for career opportunities. Countless resources are available to help

veterans and their families with focused support and Iowa WORKS staff who want to help. Home Base Iowa's private-public partnership provides a high level of commitment for veterans, transitioning service members and their families. In PY18, Iowa's unemployment rate remained near record lows, and businesses were challenged to find and hire skilled workers. Home Base Iowa highlights from the year include:

- 2,340 designated HBI Businesses
- 99 approved HBI Communities
- 27 college and university partners
- 534 veteran profiles submitted over the last 12 months

HBI communities are committed to welcoming veterans and transitioning military members and their families to relocate into their community. The HBI community initiative designates communities as centers of opportunity for veterans and further highlights lowa's statewide commitment to welcoming and employing veterans. Iowa has a great story to share nationwide, regularly ranking high on lists naming Iowa as a great place to live, work, play and raise a family.

The four steps below are the requirements for becoming a HBI community:

- Step 1: Provide community resolution signed by city or county leadership
- Step 2: Provide community incentive package which includes a point of contact
- Step 3: Provide community business support of at least 10 percent of eligible and hiring businesses are HBI businesses
- Step 4: Provide signage locations and HBI web page information

There is no cost to become a HBI partner. HBI businesses can:

- Access veteran profiles and resumes through the Home Base Iowa website using the "Find a Veteran" feature
- Provide potential job seekers with veteran-specific information/opportunities
- Receive valuable information to assist in finding and hiring veterans

HBI is Iowa's premier veteran initiative focused on connecting Iowa businesses to skilled veterans and collaborating with Iowa WORKS centers statewide.

### **Offender Reentry Program**

The State of Iowa appropriates \$537,357 in general fund dollars to IWD for the purpose of placing four state merit Workforce Advisors in the Iowa Correctional Institution for Women in Mitchellville, the North Central Correctional Facility in Rockwell City, the Newton Correctional Facility in Newton, and the Mount Pleasant Correctional Facility in Mount Pleasant. This funding also covers one state merit Reentry Coordinator who oversees operating procedures and partners with the Iowa Department of Corrections (IDOC) and other offender-related partners throughout Iowa, to assist in the overall goal of reducing recidivism.

IDOC has nine correctional institutions that house around 8,500 individuals. Nearly 80% will return to their communities; approximately 6,000 were released in PY18. Community Based Corrections (CBC) has 8 judicial districts that supervise about 38,000 individuals on probation,

parole, special sentence and pretrial release. CBC also has 22 residential facilities that house and supervise around 2,100 individuals. Over 48,000 individuals are currently incarcerated or on community supervision. The average daily cost of incarceration per individual is nearly \$90, totaling \$33,000 per year. Iowa's current recidivism rate is 38.8%, while the national average for state prisons is around 70%.

The Workforce Advisors are certified as an Offender Workforce Development Specialist (OWDS). This certification requires a person to utilize 12 specific competencies and their related skills to assist incarcerated individuals to make informed decisions about jobs and career paths, based on knowledge of their interests, skills, abilities and values; educational and occupational opportunities; and the realities of the world of work.

Iowa's reentry program supports WIOA through registered only and enrollment into Wagner-Peyser, as well as business engagement. The goal is to teach work-related skills, find a career pathway, job placement prior to release from the institution, and network with employers and community reentry service providers to ensure a successful transition for the returning citizen.

The OWDSs help create resumes, assist with mock interviews, and proctor the National Career Readiness Assessment (NCRC) and O\*NET assessment, teach classes (soft skills, conflict resolution, money management), act as a sponsor for Department of Corrections Registered Apprenticeship programs and host career fairs inside the institution. They also network with employers and educate them on incentives to hire returning citizens, including the Federal Bonding Program, WOTC and the Iowa income tax benefit. They perform individualized job referrals based on skill set and job search three weeks prior to the incarcerated individual's release, including referrals to the AJC in the area the individual will return. Referrals also happen through an electronic referral form for an apprentice that needs to continue in their program after release. During PY18, the OWDSs served 1,400 individuals and expect to see this increase during PY19.

### **State General Fund Appropriations**

IWD received just over \$10 million in state combined general fund dollars in FY18, legislated for the operations of the Iowa WORKS Centers. This funding supports the state merit staff and state merit management, salaries and benefits as well as the infrastructure costs of those centers. On average, 65% of state general fund dollars cover these costs, with 25% Wagner-Peyser and 10% Unemployment funding covering the balance of staffing and infrastructure from IWD's portion of center operations.

Iowa WORKS Centers are the vehicle that drives WIOA services in Iowa. The AJC network of 15 comprehensive, 3 satellite and 8 expansion offices connect and deliver WIOA funded programs like Title I Adult, Dislocated and Youth, and Title III Wagner-Peyser, state initiatives like HBI, that connects Veterans to employers and Future Ready Iowa that assists with bridging Iowa's skills gap by connecting training, career pathways and dollars to assist with education and employer innovation, reentry services and tax credit education at the local county level, in-person unemployment services, registered apprenticeship development, business engagement, Migrant and Seasonal Farmworker services and other grant funded projects that come into

Iowa, including some co-location with other core and required partners. IWD also administers the PROMISE JOBS (TANF) program and the Jobs for Veterans State Grant.

### **Grant for Iowa Disability Benefits Network Website**

Utilizing grant funding from Iowa's Office of the Chief Information Officer (OCIO), IWD partnered with state and local agencies to develop the new Iowa Disability Benefits Network. The website provides information for recipients of Social Security disability benefits, their families and professionals supporting people with disabilities.

The site includes resources for employment support, instructions for reporting wages to Social Security, informative videos about Social Security benefits, and other information for Iowans with disabilities. The content aligns with the requirements of the WIOA and focuses on developing Iowa's workforce.

Many people with disabilities want to work, but do not pursue employment for fear of losing their Social Security or health care benefits. It can be scary to think about going off benefits, but there are ways to explore working and maximize your income. This website is here to help people understand how work earnings may impact their benefits and to provide resources that can help along the way.

Iowa Disability Benefits Network can be accessed on desktop and mobile devices at <a href="mailto:disabilitybenefits.iowa.gov">disabilitybenefits.iowa.gov</a> Check out how technology tools can effectively bridge connections in Iowa.

### **Program Highlights**

### **Jobs for Veterans State Grant (JVSG)**

During PY18, Iowa's Disabled Veteran Outreach Program Specialists (DVOPs) embraced integrated resource team strategies by holding meetings with the veteran and partners, reducing duplication of services. Resource meetings included core partners, Vocational Rehabilitation and Employment, probation/parole officers, Veteran Affairs/Community Based Outpatient Clinic, and/or additional providers.

Veterans and eligible spouses continued to be informed of Priority of Service upon entry into the AJC. Additionally, each AJC has designated areas for veterans, which display a variety of veteran-related information. Iowa maintained a 24 hour hold on all job orders to ensure veterans received priority over non-veterans. When AJCs host job fairs, veterans, service members, and spouses are invited to attend earlier than the general public.

DVOPs provided individualized career services on a monthly basis to all service-managed veterans. In collaboration with AJC staff, DVOPs hosted annual partner meetings to inform, promote, and educate our veteran organizations and community partners about veteran services within Iowa's AJCs.

Iowa had Local Veteran Employment Representatives (LVERs), who collaborated with Business Engagement Teams to host events to promote veterans and educate employers on benefits to

hiring our nation's heroes. During PY18, LVERs made 597 business contacts and planned 25 employer events. I

For PY18, 4,566 veterans received services at IowaWORKS Centers. 1,016 of those veterans received individualized career services from a DVOP. Iowa's Individualized Career Service rate remained consistent at 95%.

### See Attachment 10 - Performance Tables for detailed performance results

### **Trade Adjustment Assistance Program**

Petition submissions increased for the second straight year, resulting in an increase of 10% from PY17 to PY18. This increase is the result of improved coordination with the state Rapid Response team and local level leadership to identify possible trade-related layoffs as early as possible. Additionally, developing relationships with employers soon after layoffs are announced has allowed lowa to submit more robust petitions, including comprehensive data and research to increase the probability of certification. Participation rates continue to be low in lowa; this is due to the historically low unemployment rate in lowa, as well as the high availability of jobs. Many Trade eligible individuals are able to secure new employment, often at a higher wage than they were making at the Trade impacted employer, immediately upon layoff. Iowa continues to explore other marketing opportunities to include informational videos, which will explain the benefits of the TAA Program as we try to reach both urban and rural residents impacted by layoffs and maximize the number of Trade participants in lowa.

Case management training has been the focus throughout PY18, increasing program knowledge and assisting in the transition to our new IowaWORKS database system. State Trade staff are visited each local area to conduct in-person training and the reception has been positive. One area Title I Director indicated it was the best TAA training he had seen in 28 years. Often the training is conducted prior to a Worker Information Meeting (WIM), which yields positive results for both the participant and the program.

A focus on Worker Informational Meetings (WIM) and the need to stay in contact with all impacted workers following those meetings was one of the SWA's priorities during the PY18. A focus on marketing materials to include published materials (pamphlets and postcards) were used to keep in touch with all impacted workers every 60 days following the WIM. Furthermore, secondary WIMs were scheduled to ensure all impacted workers had the opportunity to attend a second session to meet the State Program Coordinators as well as Title I AJC personnel. One great example of this is Petition 94235 for Viant-Medplast in Monticello. After attending the meeting held at the local Community College, four additional individuals participated in the program.

### See Attachment 11 – Petition and Impacted Worker Results

### **Registered Apprenticeship**

Iowa made great strides in integrating Registered Apprenticeship (RA) into the state workforce system. Throughout PY18, several training sessions occurred with core WIOA partners to assist in the fundamental understanding and integration of the program.

A pilot program was created by the Iowa Department for the Blind, WIOA Title I and Title III staff to educate and recruit individuals who are blind into RA programs. During this partnership, core partners strengthened their relationship and created a defined referral processes, utilizing the integrative service model. Iowa looks forward to seeing progress during PY19.

In PY18, IWD had 485 active apprentices, and 98 Registered Apprentices completed their program. In an effort to improve IWD's performance, most of the AJCs were monitored, and corrective action plans were established. Notable progress has been made, which is expected to continue in PY19.

IWD created various funding opportunities to assist in meeting programmatic goals; funding was competitively awarded to twenty-five sub-recipients.

IWD's Reentry Specialists were trained to report incarcerated individuals receiving Title III services, while enrolled in an RA program. In PY18, 216 apprentices were co-enrolled into Title III, compared to 18 reported in PY17. The increase and accuracy of data reported was a direct result of investing resources into training.

Job seeker and business referral processes were created and fine-tuned throughout PY18 to incorporate RA as a workforce solution. The processes were shared on several technical assistance calls with other states. Iowa's work was featured on *Apprenticeship Connections*, a resource for all State Apprenticeship Expansion Grantees, published by Maher & Maher. In addition, Iowa presented at the U.S. DOL Region 5 Dislocated Worker/Trade Adjustment Assistance (TAA) Roundtable in Chicago on integrating RA into the state workforce system.

### **PROMISE JOBS**

PROMISE JOBS, "Promoting Independence and Self-Sufficiency through Employment, Job Opportunities and Basic Skills," provides case management, employment, education, training, and supportive services to recipients of the Family Investment Program (FIP), Iowa's cash assistance program under the Temporary Assistance for Needy Families (TANF) block grant. IWD provides PROMISE JOBS services; families are co-enrolled into other programs offered through the AJCs, as appropriate.

During PY18, PROMISE JOBS case managers, co-located in the AJCs, served an average of 4,770 PROMISE JOBS families each month. PROMISE JOBS service delivery areas transitioned to align with the Iowa Department of Human Services (DHS) service delivery areas during the program year. In addition, IWD strategically refilled staff positions based on caseload sizes, which equalized the average caseload size statewide. This has ensured that PROMISE JOBS families receive intensive and supportive case management.

IWD continued to work with two other state agencies, DHS and the Department of Human Rights, on the Two-Generation Initiative, geared toward providing a whole-family approach to public services. As a result of these efforts, IWD and DHS developed specific shared system access for PROMISE JOBS staff to view income documents submitted to DHS. This resulted in a significant reduction of sanctions (cancellation of benefits) impacting families.

### **Monitor Advocacy System**

PY18 was a transformational year for Iowa's Monitor Advocacy System, with many new activities that brought strong growth and change. The AJCs received training to build and expand their knowledge of the Monitor Advocacy System. A new labor exchange case management system was launched, which allowed Iowa the ability to begin case-managing MSFWs and track required performance data.

lowa's AJCs served 623 MSFWs in their local offices. They were offered the full range of AJC services. In situations where the MSFWs were not able to visit an AJC, Outreach Workers took the AJC services to them. During PY18, 2,776 MSFWs were offered AJC services during outreach. Iowa met 4 out of the 5 equity indicators and 6 of the 7 minimum service level indicators.

During PY18, a change was made to the geographic areas covered by the Outreach Workers. The assigned areas were adjusted to align with the Iowa National Farmworker Jobs Program (NFJP) areas, and it significantly reduced the hours needed to drive to conduct outreach. This allowed the Outreach Workers to contact more MSFWs and agricultural employers.

Historically, Iowa has had a large number of farm labor contractors; PY18 was similar, with a significant number of farm labor contractors. The Outreach Workers contacted 22 farm labor contractors and offered AJC services to them and their workers. By making contact with the farm labor contractors, the Outreach Workers were able to talk to the workers and inform them of their worker rights and the compliant system.

Iowa's Outreach Workers partnered with local organizations to hold a supply drive for MSFWs. The supply drive was successful, and boxes were distributed at onboarding events to MSFWs that had newly arrived to Iowa. Nearly all of the AJCs participated in this supply drive.

### **Foreign Labor Certification**

The H-2A agricultural program allows agricultural employers who anticipate a shortage of domestic workers to bring nonimmigrant foreign workers into the U.S. to perform agricultural work of a temporary or seasonal nature. In PY18, Iowa's agricultural employers filled 4,204 vacancies with foreign labor and submitted 290 job orders. This was a slight decrease in the number of positions filled and a slight increase in the number of submitted job orders compared to PY17. There were also a total of 344 referrals on the above-mentioned job orders. There were 236 interstate job orders entered in Iowa after being received from other State Workforce Agencies (SWAs). All of these job orders were posted for U.S. domestic workers but not filled by domestic workers, resulting in the hiring of foreign labor. PY18 showed the continual struggle for Iowa's farmers to fill their workforce with local workers, likely due to an extremely low unemployment rate. Iowa's high-demand areas for the H-2A program during PY18 were construction on farms and field work during the detasseling and harvest season.

The most notable change for the H-2A program during PY18, was the implementation of a contract for H-2A housing inspections. Beginning October 1, 2018, the H-2A housing inspections

were contracted out to a third party for completion. In addition, the SWA hired a full time staff member dedicated to FLC duties. Prior to PY18, all H-2A housing inspections were conducted by the MSFW Outreach Workers, which placed Iowa out of compliance of the Monitor Advocacy System. There were a total of 271 housing inspections completed in PY18, an increase from PY17.

The H-2B temporary non-agricultural program permits eligible employers to hire nonimmigrant workers to temporarily come to the U.S. and perform non-agricultural work, based on the employer's temporary need. Iowa experienced a substantial increase in the number of requested job orders and the number of requested workers. Iowa received 91 petitions for a total of 899 workers during PY18. By having a dedicated FLC Advisor, the SWA was well-positioned to complete the extra duties associated with the increase.

### **Work Opportunity Tax Credit**

The Work Opportunity Tax Credit (WOTC) program is a Federal tax credit available to Iowa employers who hire and retain veterans and individuals from other target groups with barriers to employment. During Federal Fiscal Year 2019 (October 1, 2018 through September 30, 2019), IWD certified 30,121 WOTC applications. Target groups with the highest number of certifications included: Supplemental Nutrition Assistance Program (SNAP) (14,608), Long-term Temporary Assistance for Needy Families (TANF) (3,100), Designated Community Resident (5,814) and Ex-felon (2,498).

lowa maintained processing time frames within two months of application receipt. The processing time frame was maintained even as the state experienced an increase in the number of applications received.

The agency began defining requirements and planning for the launch of a new online WOTC case management system. The new system is set to launch during PY19. In preparation, the WOTC team moved from a paper environment to electronically storing documentation.

### **Ticket to Work**

The Ticket to Work (TTW) program is a federal program for Social Security disability beneficiaries age 18 through 64 who receive Social Security Disability Insurance (SSDI) or Supplemental Security Income (SSI) benefits based on a disability and would like to work. The Ticket program is free and voluntary and assists people with disabilities progress toward financial independence

IWD offers benefits counseling and planning services in our AJC to enable SSI and SSDI beneficiaries to make informed choices about work. This includes access to Social Security Administration (SSA) work incentives planning services and other assistance to help you gain a better understanding of how you can pursue your plan for employment. AJC staff provided career development services and support to 205 individuals in PY18. The Ticket program connects individuals with the right mix of free employment support services and approved service providers that will best fit your needs.

Take a few minutes to read this <u>Ticket to Work success story about Laura</u>.

## **Effectiveness in Serving Employers**

Employer Services	Establishment Count PY18
Employer Information and Support Services	3,930
Workforce Recruitment Assistance	6,644
Engaged in Strategic Planning/Economic Development	906
Accessing Untapped Labor Pools	1,822
Training Services	2,889
Incumbent Worker Training Services	47
Rapid Response/Business Downsizing Assistance	14
Planning Layoff Response	25

Measure	PY18 Result	Numerator	Denominator
Repeat Business Customers	23.1%	4,049	17,537
Employer Penetration	10.2%	8,515	83,151

### PY 18 Goals established for WIOA Title I and Title III Programs

Performance Outcome Description	W-P	Title I Adult	Title I DW	Title I Youth
Employment 2 <sup>nd</sup> Quarter after Exit*	70.0%	72.0%	73.0%	71.0%
Employment 4 <sup>th</sup> Quarter after Exit*	65.0%	70.0%	71.0%	71.0%
Median Earnings (2 <sup>nd</sup> Qtr)	\$5,500	\$4,900	\$6,100	N/A
Credential Attainment	n/a	66%	66%	58.5%
Measurable Skill Gains	n/a	Baseline	Baseline	Baseline
Effectiveness in Serving Employers	Baseline	(See WP)	(See WP)	(See WP)

<sup>\*</sup>For Title I Youth, Employment measures include entry into unsubsidized employment, Placement in Advanced Training, Post Secondary Training, entering Military or Registered Apprenticeship

For the WIOA core programs, the threshold for performance failure is 90 percent of the adjusted level of performance for the overall State program score and the overall State indicator score.

## **Wagner-Peyser**

### Iowa exceeded all Wagner Peyser performance outcomes goals for PY18.

Service	Participants Served	Participants Exited	Funds Expended	Cost Per Participant Served
Career Services	53,727	56,291	\$4,121,675	\$77
Training Services	1,488	885	\$0	\$0

Summary Information	Percent
Percent enrolled in more than one core program*	31.3%
*Based on PY18 quarter 4, rolling 4 quarters	

WIOA Performance Measure	PY18	PY18	PY18	PY18 %
	Goal	Outcome	Target Ratio	Achieved of
			of 90%	100% of Goal
Employment Rate 2 <sup>nd</sup> Quarter after Exit	70.0%	74.1%	63.0%	105.85%
Employment Rate 4 <sup>th</sup> Quarter after Exit	65.0%	74.0%	58.5%	113.84%
Median Earnings 2 <sup>™</sup> Quarter after Exit	\$5,500	\$6,224	\$4,950	113.16%

Ethnicity/Race	Number of	<b>Employment Rate</b>	<b>Employment Rate</b>
	Participants	Q2	Q4
State Overall Goal		70.0%	65.0%
American Indian/Alaska	986	64.0%	62.3%
Native			
Asian	718	74.3%	75.2%
Black/African American	7,148	76.0%	75.6%
Hispanic/Latino	5,606	76.3%	75.3%
Native Hawaiian/Pacific	248	74.7%	73.8%
Islander			
White	29,158	72.9%	73.3%
More than One Race	946	68.5%	73.3%

### **WIOA Adult**

Service	Participants Served	Participants Exited	Funds Expended	Cost Per Participant Served
Career Services	16,016	17,517	\$1,956,600	\$122
Training Services	808	433	\$760,923	\$941

Summary Information				
Percent enrolled in more than one core program	99.9%			
Percent Administrative Costs Expended	9.6%			

WIOA Performance Measure	PY18	PY18	PY18	PY18 %
	Goal	Outcome	Target	Achieved of
			Ratio	100% of Goal
			of 90%	
Employment Rate 2nd Quarter after	72.0%	70.9%	64.8%	98.5%
Exit				
Employment Rate 4th Quarter after Exit	70.0%	71.6%	63.0%	102.3
Median Earnings 2nd Quarter after Exit	\$4,900	\$5,326	\$4,410	108.7
Credential Attainment	66.0%	51.8%	59.4	100.0
Measurable Skill Gains	Baseline	14.3%	N/A	

Ethnicity/Race	Number of	<b>Employment Rate</b>	<b>Employment Rate</b>
	<b>Participants</b>	Q2	Q4
State Overall Goal		72.0%	70.0%
American Indian/Alaska	330	60.5%	60.1%
Native			
Asian	226	68.7%	71.8%
Black/African American	2261	72.8%	75.0%
Hispanic/Latino	1516	71.5%	72.2%
Native Hawaiian/Pacific	69	63.6%	65.9%
Islander			
White	9756	70.7%	71.8%
More than One Race	645	66.0%	70.1%

Barriers - WIOA Adult Characteristics Over Time	PY16	PY17	PY18
Participants Served	103899	46118	16,016
Displaced Homemaker	31	6	13
English Language Learners/Low levels of Literacy, Cultural Barriers	355	139	171
Exhausting TANF within 2 years	0	0	0*
Reentry Adult (Returning from incarceration) Ex-Offender	62	21	45
Homeless Individuals/Runaway Youth	1295	567	63
Long-term unemployed (27 or more consecutive weeks)	0	0	10
Low-income Individuals	94156	45871	1,244
Migrant and Seasonal Farmworkers	1373	442	0
Individuals with Disabilities	5077	3106	1,336
Single Parent	673	247	166
Youth in foster care of aged out of system	2	1	1
Older Workers, age 55 and Older	17853	13652	4787

lowa met or exceeded all Title I Adult performance outcomes goals for PY18 with the exception of Credential Attainment. Credential attainment goal was 66.0%. Ninety percent (90%) of that goal was 59.4%. Iowa attained a rate of 51.8% for PY18. This is reflective of data from the non-WIOA compliant legacy case management system and policies in place during the period of performance. Iowa continues to refine policies, reporting and data integrity under WIOA and the new data management system.

### **WIOA Dislocated Worker**

### Iowa met or exceeded all Title I Dislocated Worker performance outcomes goals for PY18

Service	Participants	Participants	Funds	Cost Per Participant
	Served	Exited	Expended	Served
Career	653	453	\$1,587,215	\$2,430
Services				
Training	569	398	\$57,394	\$100
Services				

Summary Information			
Percent enrolled in more than one core program	97.2%		
Percent Administrative Costs Expended	9.5%		

WIOA Performance Measure	PY18 Goal	PY18 Outcome	PY18 Target Ratio of 90%	PY18 % Achieved of 100% of Goal
Employment Rate 2nd Quarter after Exit	73.0%	88.9%	65.7%	121.8%
Employment Rate 4th Quarter after Exit	71.0%	86.7%	63.9%	122.1%
Median Earnings 2nd Quarter after Exit	\$6,100	\$9,991	\$5,490	163.8%
Credential Attainment	66.0%	60.8%	59.4	92.1%
Measurable Skill Gains	Baseline	24.7%	N/A	N/A

Ethnicity/Race	Number of	<b>Employment Rate</b>	Employment Rate
	Participants	Q2	Q4
State Overall Goal		73.0%	71.0%
American Indian/Alaska	4	100%	70.0%
Native			
Asian	5	57.1%	87.5%
Black/African American	46	88.4%	90.3%
Hispanic/Latino	72	90.8%	82.7%
Native Hawaiian/Pacific	1	n/a	100.0%
Islander			
White	447	90.4%	87.4%
More than One Race	4	100%	90.0%

Ethnicity/Race	Percent of	Percent of	Percent of
	lowa's	Iowa's Labor	Dislocated Worker
	Population	Force	Enrollments
Hispanic/Latino*	5.7%		11.0%
American Indian*	0.8%		0.6%
Asian American*	2.8%		0.8%
Black/African American*	4.5%		7.0%
Native Hawaiian /Other Pacific	0.2%		0.2%
Islander			
White	92.4%		68.5%
Two or More Races*	1.7%		0.6%
White Alone	86.5%		68.5%
*All Not White Alone (Non-White			19.6%
total)			
These demographics based on 2017:			
American Community Survey 5-Year			
Estimates. (Table:DP05)			

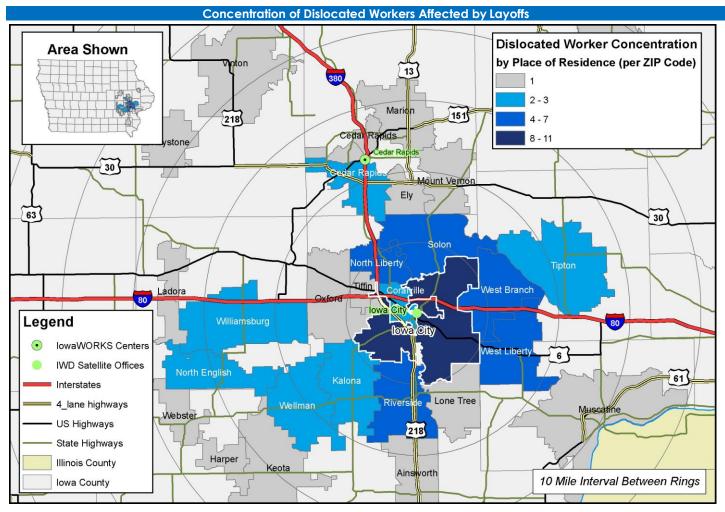
Barriers - WIOA Dislocated Worker Characteristics Over Time	PY16	PY17	PY18
Participants Served	16371	17461	653
Displaced Homemaker	25	16	6
English Language Learners/Low levels of Literacy, Cultural Barriers	103	76	27
Exhausting TANF within 2 years	0	0	0*
Reentry Adult (Returning from incarceration) Ex-Offender	1	3	0
Homeless Individuals/Runaway Youth	103	101	8
Long-term unemployed (27 or more consecutive weeks)	0	0	0
Low-income Individuals	16371	17453	79
Migrant and Seasonal Farmworkers	193	206	0
Individuals with Disabilities	687	799	42
Single Parent	349	250	25
Youth in foster care of aged out of system	0	0	0
Older Workers, age 55 and Older	7623	7986	109

Company	City	County	Notice Type	Number of Employees	Notice Date	Layoff Date	Industry	Results
ieneral Dynamics Information Technolog	Coralville	Johnson	Mass Layoff	112	4/30/2018	7/2/2018	Information Technology	Workers had opportunities to post for other positions within the company. For Worker Information Meetings, the AJC leadership coordinated with HR to do Brown bag lunches and offered multiple WIM schedules which accommodated the varying shifts of the workforce. On-site and off-site job fairs were coordinated and offered to employees, ahead of their layoff date. Separate WIM's conducted for managerial staff since they received a different payout structure than non-managerial staff.
Citigroup, Inc.	Urbandale	Polk	Closing	116	6/29/2018	9/28/2018	Finance	A trade petition was certified, there has been difficulty with seucring necessary information. US DOL stepped in to assist lowa. The delay in time from layoff to securing worker information greatly reduced the number of Trade participants.
Country View Care Facility	Waterloo	Black Hawk	Mass Layoff	161	10/16/2018	12/31/2018	Healthcare	The majority of the employees were offered employment opportunites with the new contractor.
Wells Fargo	West Des Moines	Polk	Mass Layoff	418	11/15/2018	1/13/2019	Finance	Trade petition submitted in January 2019 with no determination after 11 months. The employer provided outplacement services and many secured positions internally.
Genesis Health System	Davenport	Scott	Mass Layoff	196	1/18/2019	6/30/2019	Healthcare	The majority of the employees were offered employment opportunites with the new contractor.
Nationwide	Des Moines	Polk	Mass Layoff	191	2/13/2019	4/15/2019	Insurance	The employer provided outplacement services and many secured positions internally.
Wells Fargo	West Des Moines	Polk	Amendment	187	2/21/2019	5/28/2019	Finance	The employer provided outplacement services and many secured positions internally.
Durham School Services	lowa City	Johnson	Mass Layoff	146	2/25/2019	6/30/2019	Transportation	The majority of the employees were offered employment opportunites with the new contractor.
Sparboe Foods, LLC	New Hampton	Chickasaw	Closing	190	5/9/2019	5/19/2019	Meat Processing	The plant currently employs approximately 190 employees. Tthe buyer indicated offers of employment will be extended to 140-150 employees. Approximately 60 employees will be permanently eliminated. Sparboe has offered serverance payments to impacted workers There are other Sparboe Farm owned companies with openings and offers were extended to the 60 impacted workers.

# DISLOCATED WORKER CHARACTERISTICS RELEASED NOVERBER 2018

# PROCTER & GAMBLE - IOWA CITY,

The following data was collected through a survey distributed by Iowa Workforce Development to employees of Procter & Gamble that were affected by a layoff. This survey is usually given to workers prior to separation from employment. Respondents are asked a wide range of demographic and employment related questions, including: work experience, desired occupation, job search resources, additional skills, further training needs, education and wage expectations.



The map (above) illustrates where workers live that are affected by the dislocation from employment. The results of the survey show that 91.6% of respondents are willing to commute up to 20 miles one way for employment.

### **Available Skilled Labor:**

### **Business Operations:**

- Business Operations Specialists 2
- Computer Systems Analysts 2
- Computer User Support Specialists 2
- Database Administrators 1
- Financial Analysts 2
- Logisticians 2
- Office Clerks 1
- Planning Clerks 2
- Recordkeeping 1
- Shipping Clerks 1
- Stock Clerks and Order Fillers 1
- Technical Writers 1

#### Production

- Production Managers 2
- Productions Supervisors 12
- Chemists 1

#### **Production - continued**

- Electrical Engineering Technicians 1
- Electricians 2
- Industrial Engineering Technicians 1
- Industrial Machinery Mechanics 6
- Inspectors 7
- Mechanical Engineering Technicians 5
- Microbiologists 1
- Safety Engineers 1
- Team Assemblers 41
- Water and Wastewater Treatment Plant Operators - 1

#### **Transportation & Material Movers**

Packers and Packagers, Hand - 5

### **Unspecified - 11**

**Total - 115** 

### For additional information contact:

Iowa Works Center - Iowa City 1700 South 1st Ave, Suite 11B Iowa City, IA 52240-6036 Telephone: (319) 351-1035 Fax: (319) 351-4433

Hours: 8:30 a.m. to 4:30 p.m.

Monday, Tuesday, Thursday and Friday Wednesday: 9:00 a.m. to 4:30 p.m.



# DISLOCATED WORKER CHARACTERISTICS

# PROCTER & GAMBLE - IOWA CITY, IA

### **Demographics:**

- 72.1% Male
- 27.9% Female

### Age Ranges:

- 0.0% Between 18-21 years old
- 24.6% Between 22-35 years old
- 36.8% Between 36-49 years old
- 38.6% Between 50-64 years old
- 0.0% Between 65+ years old



#### **Education Level:**

- Did not complete high school 0.0%
- High school diploma or equivalency 28.3%
- Post-high school education, no degree 35.4%
- Associate degree 16.8%
- Undergraduate degree 16.8%
- Postgraduate/Professional degree 2.7%

### **Hours Worked & Length of Employment:**

- 0.0% Worked less than 20 hours per week
- 0.0% Worked 20-31 hours per week
- 0.0% Worked 32-34 hours per week
- 9.2% Worked 35-40 hours per week
- 90.8% Worked 40+ hours per week
- 0.0% Employed less than one year
- 23.6% Employed 1-4 years
- 11.3% Employed 5-9 years 26.4% Employed 10-14 years
- 3.8% Employed 15-19 years
- 34.9% Employed 20+ years

#### **Computer Abilities:**

- 93.9% Access the Internet
- 93.9% Send & receive E-mail
- 87.8% Use word processing software
- 53.0% Use financial & bookkeeping software

### Pay Ranges at Separation:

- 93.3% paid an hourly wage
- Under \$9.25/Under \$19,240 0.0%
- \$9.25-\$11.49/\$19,240-\$23,919 0.0%
- \$11.50-\$14.49/\$23,920-\$30,159 0.0%
- \$14.50-\$18.24/\$30,160-\$37,959 0.0%
- \$18.25-\$22.74/\$37,960-\$47,319 8.8%
- \$22.75-\$28.74/\$47,320-\$59,799 51.0%
- \$28.75-\$35.99/\$59,800-\$74,879 38.2%
- \$36.00-\$45.24/\$74,880-\$94,119 0.0%
- \$45.25+/\$94,120+ 2.0%



### Wagesmayvarydependinguponoccupationalcategory



#### **Job Search Resources:**

- Internet 56.5%
- Networking (friends, family, etc.) 35.7%
- IowaWORKS Centers 21.7%
- Newspapers 9.6%

#### Willing to Relocate:

- 27.0% Within the state
- 0.0% To neighboring states
- 15.7% Nationwide

### **Future Plans:**

- 34.8% Seek employment of the same job type
- 29.6% Attend school/training
- 29.6% Seek employment of a new job type
- 14.8% Already have a job lined up
- 12.2% Obtain additional certification
- 4.3% Start my own business
- 1.7% Retirement/leave the workforce

### **Top Desired Occupational Categories:**

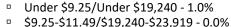
- IProduction 35.5%
- Office & Administrative Support 25.8%
- Installation, Maintenance, & Repair 24.7%
- Management 23.7%
- Healthcare Support 20.4%
- Farming, Fishing, & Forestry 18.3%
- Business & Financial Operations 16.1%

### **Further Training Desired:**

- 23.5% Computer skills
- 22.6% Finish/obtain trade/vocational certificate or licensure
- 20.0% Finish/obtain associate degree
- 18.3% Finish/obtain undergraduate degree
- 10.4% Writing skills
- 9.6% Math skills
- 8.7% Finish/obtain postgraduate/professional degree
- 1.7% Reading skills
- 0.9% Finish/obtain high school diploma or equivancy
- 0.9% Other training/education

#### Pay Ranges Desired:

(Lowest wage range willing to accept)



- \$11.50-\$14.49/\$23,920-\$30,159 1.9%
- \$14.50-\$18.24/\$30,160-\$37,959 5.8%
- \$18.25-\$22.74/\$37,960-\$47,319 19.4%
- \$22.75-\$28.74/\$47,320-\$59,799 36.9%
- \$28.75-\$35.99/\$59,800-\$74,879 32.0% \$36.00-\$45.24/\$74,880-\$94,119 - 1.0%
- \$45.25+/\$94,120+ 1.9%

Wagesmayvarydependinguponoccupationalcategory

### **Assistance Desired:**

- Finding out what jobs are available 68.7%
- Understanding how my skills/experience relate to new jobs - 59.1%
- Deciding what jobs I can do 47.8%
- Developing a resume 39.1%
- Learning how to find a new job 29.6%
- Tuition & books 22.6%
- Deciding which school would be best for me 20.0%
- Filling out job applications 11.3%
- Budgeting & paying my bills without a job 8.7%
- Dealing with my loss of employment 8.7%
- Paying moving expenses 7.0%
- Helping my family through this current situation 6.1%
- Paying for child care while I go to school 5.2%
- Transportation expenses to & from school 4.3%
- Other assistance 1.7%





# DISLOCATED WORKER CHARACTERISTICS PROCTER & GAMBLE - IOWA CITY, IA

### **Related Jobs**

### Jobs Related to Team Assemblers:

Adhesive Bonding Machine Operators and Tenders

Cutting, Punching, and Press Machine Setters, Operators, and Tenders, Metal and Plastic

Forging Machine Setters, Operators, and Tenders, Metal and Plastic

Molding and Casting

Packaging and Filling Machine Operators and Tenders

Print Binding and Finishing Workers

Sawing Machine Setters, Operators, and Tenders, Wood

Solderers and Brazers

Textile Winding, Twisting, and Drawing Out Machine Setters, Operators, and Tenders

Upholsterers

### Jobs Related to First-Line Supervisors of Production and Operating Workers:

Aircraft Cargo Handling Supervisors

Crushing, Grinding, and Polishing Machine Setters, Operators, and Tenders

First-Line Supervisors of Agricultural Crop and Horticultural Workers

First-Line Supervisors of Construction Trades and Extraction Workers

First-Line Supervisors of Helpers, Laborers, and Material Movers, Hand

First-Line Supervisors of Logging Workers

First-Line Supervisors of Mechanics, Installers, and Repairers

First-Line Supervisors of Transportation and Material-Moving Machine and Vehicle Operators

**Industrial Production Managers** 

Non-Destructive Testing Specialists

### Jobs Related to Inspectors, Testers, Sorters, Samplers, and Weighers:

Cutting, Punching, and Press Machine Setters, Operators, and Tenders, Metal and Plastic

Food Batchmakers

Forging Machine Setters, Operators, and Tenders, Metal and Plastic

Machine Feeders and Offbearers

Mail Clerks and Mail Machine Operators, Except Postal Service

Print Binding and Finishing Workers

Shipping, Receiving, and Traffic Clerks

Solderers and Brazers

**Team Assemblers** 

# Dislocated Worker Overall Results (All Workers)

The dislocated worker survey and analysis gives communities the ability to document the characteristics of workers affected by layoffs. For 2018, in the State of Iowa, 847 survey responses from workers affected by layoffs were analyzed. Respondents were asked a wide range of demographic and employment related questions, including: additional skills, desired occupation, education, future plans, preferred services, wage expectations, and work experience.

### Workers Affected by Layoffs - 847

### **Demographics**

- □ 55.2% Female
- 44.8% Male

### Age Range

- 1.5% 18-21 years old
- 23.7% 22-25 years old
- 28.9% 36-49 years old
- 39.8% 50-64 years old6.1% 65+ years old

### **Average Hours Per Week**

- 1.8% Less than 20 hours
- 5.8% 20-31 hours
- 2.9% 32-34 hours
- 54.9% 35-40 hours
- 34.6% More than 40 hours

#### **Years of Service**

- 6.4% Less than one year
- 34.3% 1-4 years
- □ 19.3% 5-9 years
- 14.9% 10-14 years
- 5.7% 15-19 years
- 7.2% 20-24 years
- 5.7% 25-29 years
- 6.5% 30 or more years

### **Pay Ranges**

88.5% paid an hourly wage

Wage Ranges	At	Willing to
hourly/annual	Separation	Accept
Under \$9.25/Under \$19,240	4.5%	1.0%
\$9.25-\$11.49/\$19,240-\$23,919	12.5%	4.2%
\$11.50-\$14.49/\$23,920-\$30,159	20.2%	19.0%
\$14.50-\$18.24/\$30,160-\$37,959	13.7%	26.2%
\$18.25-\$22.74/\$37,960-\$47,319	21.8%	21.1%
\$22.75-\$28.74/\$47,320-\$59,799	15.5%	14.9%
\$28.75-\$35.99/\$59,800-\$74,879	9.4%	10.1%
\$36.00-\$45.24/\$74,880-\$94,119	1.5%	2.2%
\$45.25 and over/\$94,120 and over	0.9%	1.3%

### **Future Plans** (multiple categories may be selected)

- 39.7% Seek employment immediately (same job type)
- 26.1% Seek employment immediately (new job type)
- 23.1% Undecided
- 20.9% Attend school/training
- 3.7% Already have a job lined up
- 3.7% Obta in additional certification
- 3.0% Start my own business
- 2.2% Retirement/leaving the workforce

### Job Search Resources (by use)

- 46.4% Internet Sites
- 38.0% Networking (friends/family)
- □ 34.2% Iowa WORKS Centers
- 18.7% Newspapers

#### **Education Level**

- 2.9% Did not complete high school
- 38.7% High school diploma/equivalent
- 28.5% Some college, no degree
- 12.9% Associate degree
- 12.2% Undergraduate degree
- 4.8% Postgraduate degree

### **Desired Training** (by percent interest)

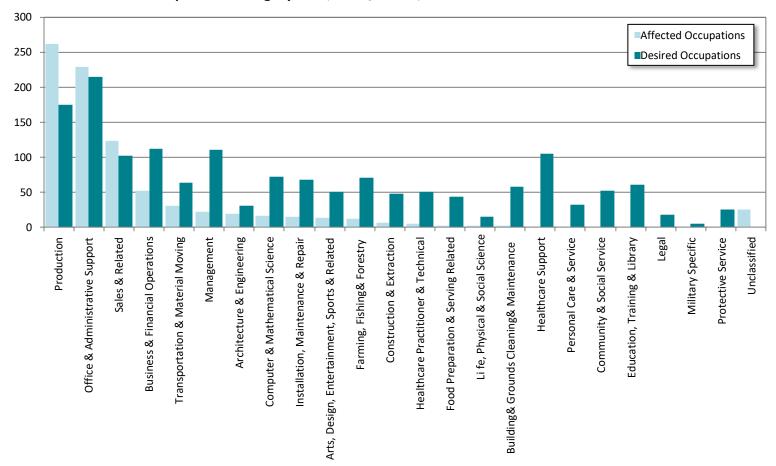
- 31.2% Basic computer skills
- 20.4% Obtain an associate degree
- 18.8% Trade/vocational certification
- 11.3% Math skills
- 9.8% Writing skills
- 9.0% Obtain an undergraduate degree
- 6.7% Obtain a graduate degree
- 5.4% Reading skills
- 2.7% Obtain a HS diploma/equivalency
  - 2.0% Other

### **Computer Abilities**

- 85.1% Access the Internet
- 83.1% Send & receive e-mail
- 65.9% Use word processing software
- 36.2% Use bookkeeping software
- 5.0% None of the things listed

#### Concentration of Dislocated Workers Affected by Layoffs MINNEHAHA NOBLES JACKSON MARTIN Legend Decorah IowaWORKS Centers DICKINSON Mason City EMMET Region 1 Spencer Region 2 IWD Regions ALLAMAKE Region 3/4 KOSSUTH Iowa County PALOALTO Illinois County IOWA Missouri County Minnesota County Dubuque Waterloo Sioux City Region 1 Nebraska County Region 7 Region 12 Fort Dodge South Dakota County Region 5 Wisconsin County BUCHANA IDA Webst Region 5 Cedar R THURSTON Region Marshalltown CRAWFORD Region 6 Carroll Region 8 WHITESIDE Davenport Region 1 SHELBY Region 9 Moines DODGE Region 11 Council Bluffs LASALLE Region 13 DOUGLAS SARP MARSHALL Ottumwa MILLS Burlington Region 15 Creston KNOX CASS Region 14 ANCASTER **Dislocated Worker Concentration** PAGE DECATUR OTOR Region 1 by Place of Residence (Per ZIP Code) 1 - 2 3 - 5 JOHNSON NODAWAY HARRISON 6 - 10 GAGE 11 - 15 GENTRY ADAIR PAWNEE RICHARDSON HOLT KNOX 16 - 29 ANDREW DAVIES

### Affected & Desired Occupational Category (multiple categories may be desired)



Desired Assistance (by percent interest)	Percentage
Finding out what jobs are available	67.9%
Understanding how my skills & experience relate to new jobs	42.3%
Deciding what jobs I can do	38.9%
Developing a resume	35.7%
Learning how to find a new job	24.0%
Tuition & books	23.1%
Deciding which school would be best for me	16.1%
Budgeting & paying my bills without a job	14.2%
Filling out job applications	14.1%
Transportation expenses to & from school	8.3%
Dealing with my loss of employment	8.1%
Helping my family through this current s ituation	7.3%
Paying moving expenses	5.7%
Paying for child care while I go to school	4.8%
Other	2.0%



Top Reported	Number	Entry
Affected Occupations	Affected	Wage <sup>1</sup>
Customer Service Representatives	127	\$ 11.85
Retail Salespersons	76	\$ 8.29
Team Assemblers	49	\$ 11.73
Fiberglass Laminators and Fabricators	46	\$ 13.17
First-Line Supervisors of Retail Sales	36	\$ 12.27
Workers	30	\$ 12.27
Production Workers, All Other	34	\$ 10.30
Shipping, Receiving, and Traffic Clerks	26	\$ 12.03
First-Line Supervisors of Production and	24	\$ 18.28
Operating Workers	24	٦ 10.20 Ç
Multiple Machine Tool Setters, Operators,	24	\$ 13.82
and Tenders, Metal and Plastic		
Grinding and Polishing Workers, Hand	23	\$ 10.34
Financial Analysts	22	\$ 25.14
Inspectors, Testers, Sorters, Samplers, and	18	\$ 13.04
Weighers	10	
Billing and Posting Clerks	15	\$ 14.08
Laborers and Freight, Stock, and Material	15	\$ 10.35
Movers, Hand	13	J 10.33
First-Line Supervisors of Office and	14	\$ 17.32
Administrative Support Workers	14	٦ 17.32
Merchandise Displayers and Window	11	\$ 9.77
Trimmers	11	
Stock Clerks and Order Fi l lers	10	\$ 9.27
Industrial Machinery Mechanics	9	\$ 18.28
Printing Press Operators	9	\$ 11.14

<sup>&</sup>lt;sup>1</sup>Iowa Workforce Development, Labor Market Information Division, Iowa Wage Survey 2018

### **WIOA Youth**

Iowa exceeded all Title I Youth performance outcomes goals for PY18.

Service	Participants	Participants	Funds	Cost Per Participant
	Served	Exited	Expended	Served
Career	651	383	\$3,166,479	\$4,864
Services				
Training	519	316	\$364,757	\$702
Services				

Summary Information			
Percent enrolled in more than one core program	95.6%		
Percent Administrative Costs Expended	10.0%		

WIOA Performance Measure	PY18	PY18	PY18	PY18 %
	Goal	Outcome	Target	Achieved of
			Ratio	100% of Goal
			of 90%	
Employment/Education/Training Rate 2nd	71.0%	71.6%	63.9%	100%
Quarter after Exit				
Employment/Education/Training Rate 4th	71.0%	72.7%	63.9%	102.4%
Quarter after Exit				
Median Earnings 2nd Quarter after Exit	Baseline	\$3,663	N/A	N/A
Credential Attainment	58.5%	59.0%	52.7	100.8%
Measurable Skill Gains	Baseline	29.8%	N/A	N/A

Ethnicity/Race	Number of	<b>Employment Rate</b>	Employment Rate Q4
	Participants	Q2	
State Overall Goal		71.0%	71.0%
American Indian/Alaska	11	66.7%	33.3%
Native			
Asian	9	77.8%	69.2%
Black/African American	129	68.4%	74.5%
Hispanic/Latino	76	79.2%	78.5%
Native Hawaiian/Pacific	6	n/a	80.0%
Islander			
White	412	68.5%	69.1%
More than One Race	26	58.8%	57.1%

Ethnicity/Race	Percent of Youth Enrollments
Hispanic/Latino*	11.6%
American Indian*	1.7%
Asian American*	1.4%
Black/African American*	19.7%
Native Hawaiian /Other Pacific Islander	
	0.9%
White	63.0%
Two or More Races*	4.0%
*All Not White Alone (non-white)	35.3%

ACS Age break downs	Percent of Iowa's Population	Age/Educational Status	Percent of Youth Enrollments
*10-14	6.9%*	<16 (14-15)	4.6%
*15-19	6.9%*	16-18	40.1%
*20-24	7.3%*	19-24	55.4%

<sup>\*\*</sup>DP05 (population demographics)
\*S2301 (Employment)

	PY16	PY17	PY18
Barriers WIOA Youth Characteristics Over Time			
Participants Served	1314	1231	654
Displaced Homemaker	1	1	1
English Language Learners/Low levels of Literacy, Cultural Barriers	899	771	323
Exhausting TANF within 2 years	0	0	0
Reentry Adult (Returning from incarceration) Ex-Offender	166	160	72
Homeless Individuals/Runaway Youth	3	6	37
Long-term unemployed (27 or more consecutive weeks)	0	0	0
Low-income Individuals	1267	1087	498
Migrant and Seasonal Farmworkers	1	3	0
Individuals with Disabilities	283	294	218
Single Parent	261	228	89
Youth in foster care of aged out of system	27	36	13
No Post-Secondary Credential			
Youth, age <16r	68	56	30
Youth, age 16-18	657	549	262
Youth, age 19-24	589	617	362

### Jobs for Veterans State Grant (JVSG)

#### Iowa exceeded all JVSG performance outcomes goals for PY18.

Service	Participants Served	Participants Exited
Basic Career Services*	23	45
Individualized Career Services*	884	724
Training Services*	15	8
Total Served*	922	777

<sup>\*</sup>JVSG Based on PY2018 Quarter 4; no annual data report requirement for JVSG.

WIOA Performance Measure	PY18 Goal	PY18 Outcome	PY18 Target Ratio of 90%	PY18 % Achieved of 100% of Goal
Employment Rate 2 <sup>nd</sup> Quarter after Exit	60.0%	65.8%	63.0%	109.66%
Employment Rate 4 <sup>th</sup> Quarter after Exit	40.0%	65.9%	58.5%	164.75%
Median Earnings 2 <sup>™</sup> Quarter after Exit	\$4,500	\$7,531	\$4,950	167.35%

Barriers WIOA WP Characteristics Over Time	PY16	PY17	PY18
Participants Served	118234	116416	53,729
Displaced Homemaker	34	8	123
English Language Learners/Low levels of Literacy, Cultural	960	342	486
Barriers			
Exhausting TANF within 2 years	0	0	0*
Reentry Adult (Returning from incarceration) Ex-Offender	143	68	152
Homeless Individuals/Runaway Youth	988	1293	618
Long-term unemployed (27 or more consecutive weeks)	0	0	50
Low-income Individuals	74496	95417	9,395
Migrant and Seasonal Farmworkers	2184	1841	0
Individuals with Disabilities	5447	6112	3,043
Single Parent	875	340	285
Youth in foster care of aged out of system	28	9	12

#### **Trade Adjustment Assistance Petition Submittals**

PY18 saw a 10 percent increase in the number of petitions submitted as well as the number of petitions Certified by the Department of Labor. The Trade Bureau believes this increase is correlated to the participation in all Rapid Response initial meetings which have enabled the unit to interact with employer representatives to establish open lines of communication.

#### PY 17 Petitions - 21 Submitted

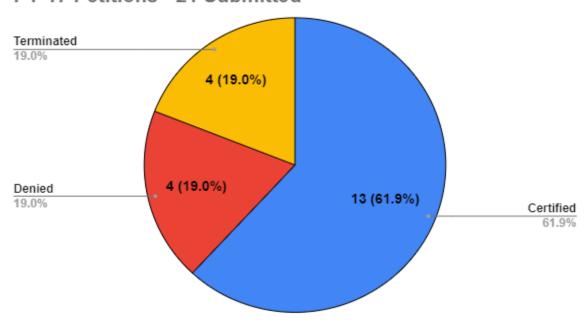


Figure 1



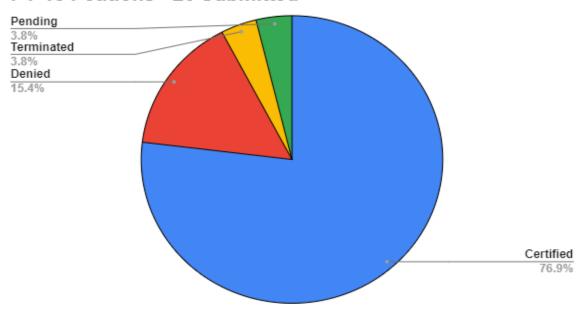


Figure 2

Establishing the initial lines of communication early in the process has paid dividends once the petition is certified by the Department of Labor. Building the relationship with the employer representatives has enabled the Trade Bureau to interact early and often with the impacted worker groups. Ocwen Loan Servicing in Waterloo is a prime example of the early interaction with company officials and the ongoing communication that allowed both State Trade staff and local AJC personnel to utilize on-site spaces to increase overall participation. Ocwen was certified under three separate petitions which accounted for approximately 487 impacted workers (Figure 3).

	82503	91581	93543
Certified	06/06/2013	04/18/2016	05/04/2018
Impact Date	02/15/2013	05/14/2016	04/09/2018
Expiration	05/13/2016	04/18/2018	05/04/2020

Figure 3

The Trade Bureau conducted over ten Worker Informational Meetings onsite at Ocwen allowing those interested in the TAA program to attend. The overall program participation number reflects the great communication between the state Trade office, the local AJC and the employer representatives (Figure 4).

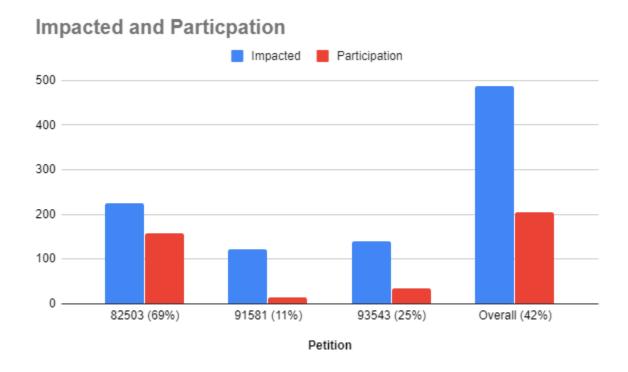


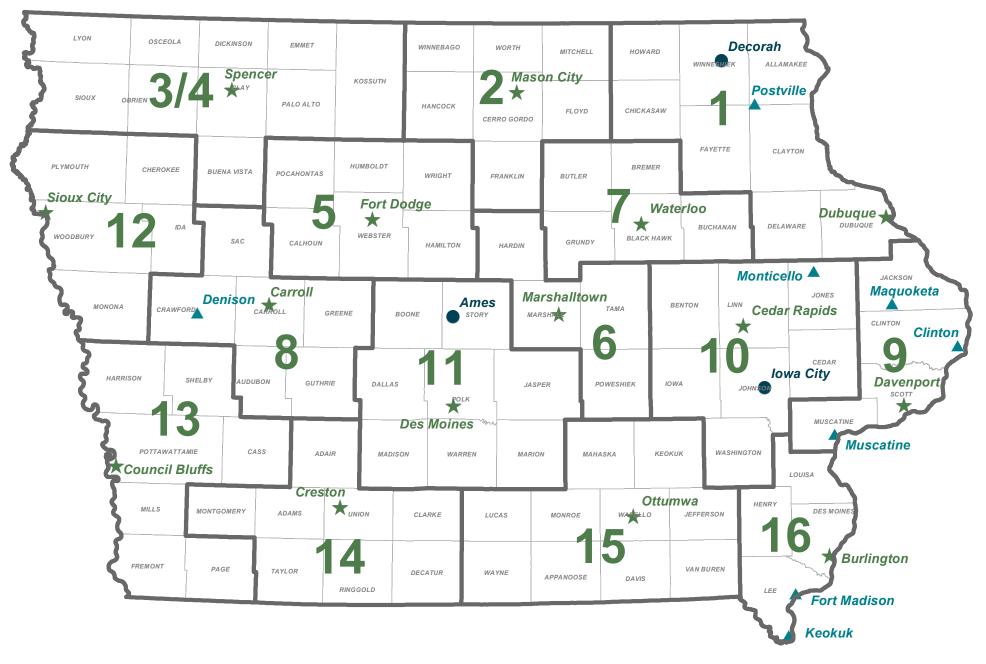
Figure 4

<sup>\*</sup>Note: Petition number 91581 was underutilized due to a majority of the impacted workers that remained with the company until final closure.

<sup>\*\*</sup>Note: Iowa's unemployment rate was 2.5% during the Program Year, which contributed to lower participation rates as impacted workers are rejoining the workforce as job opening have increased.

## IOWA WORKFORCE DEVELOPMENT DELIVERY SYSTEM





### **Iowa Regional PY18 Annual Report Narratives**


Below is a listing (including links) to the report narratives from Iowa's 16 American Job Centers. Please click on the link to access the individual report narratives.

Region 1
Region 2
Region 3-4
Region 5
Region 6
Region 7
Region 8
Region 9
Region 10
Region 11
Region 12
Region 13
Region 14
Region 15
Region 16

# STATE OF IOWA



### A STUDY OF WORKFORCE CHARACTERISTICS



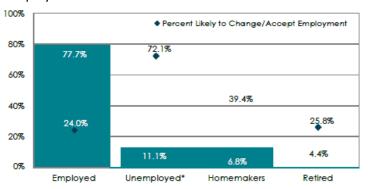
#### STATE OF IOWA LABORSHED SURVEY ANALYSIS

A Laborshed is the area or region from which an employment center draws its commuting workers. Community Laborshed analyses are conducted across the State of Iowa and are used to determine the approximate boundaries of a Laborshed area and to measure the availability and characteristics of its workers. The following analysis is a summary of the data compiled from 4,045 survey responses provided by individuals between the ages of 18 and 64 years old residing in the State. These responses were extracted from the statewide Laborshed database of 6,478 surveys conducted between January 2018 and January 2019.

#### OCCUPATIONS AND EMPLOYMENT STATUS IN IOWA

Survey respondents were asked to identify their current job title and the industry in which they are currently working. The largest concentration of workers are employed within the wholesale & retail trade; healthcare & social services; manufacturing; and education industries. In addition, the top reported occupations for respondents are in office & administrative support and management.

The chart below shows the percentage of respondents by employment status within the State.





† Individuals may be underemploxed for more than one reason, but are counted on

% within Occupation lowa Office & Administrative Support 12.8% Management 11.2% Production 9.1% Education, Training & Library 9.0% Sales & Related 7.6% Healthcare Practitioner & Technical 7.0% Business & Financial Operations 6.6% Transportation & Material Moving 4.6% Installation, Maintenance & Repai 4.2% Food Preparation & Serving Related 3.5% Healthcare Support 3.3% Architecture & Engineering 2.3% Community & Social Services 2.2% Personal Care & Service 1.9% Building/Grounds Cleaning & Maintenance 1.8% Protective Service 1.5% Life, Physical & Social Science 1.3% Arts, Design, Entertainment, Sports & Related 1.2% 1.0% Farming, Fishing & Forestry 0.8% Military Specific 0.0%

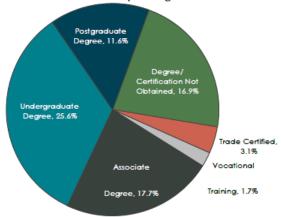
The underemployed are individuals who are working fewer than 35 hours per week but desire more hours; are working in positions that do not meet their skill or education level, or worked for higher wages at previous employment; or are working 35 hours or more per week with wages equal to or less than the national poverty level.

#### INDUSTRIAL CLASSIFICATION OF THE EMPLOYED

111	% within Iowa	%Employed within the Industry	%Likely to Change Employment	% Unemployed* within the Industry
Wholesale & Retail Trade	15.3%	70.0%	31.9%	18.2%
Healthcare & Social Services	15.2%	82.8%	25.4%	6.6%
Manufacturing	13.3%	79.6%	26.2%	11.0%
Educat ion	11.8%	82.5%	25.2%	4.4%
Finance, Insurance & Real Estate	8.2%	81.2%	16.9%	7.5%
Construction	7.3%	<i>7</i> 8.1%	18.4%	16.3%
Professional Services	7.2%	77.5%	25.1%	13.0%
Transportation, Communication & Utilities	6.1%	77.2%	25.9%	9.5%
Public Administ ration & Government	5.9%	81.7%	20.8%	5.0%
Personal Services	4.6%	76.0%	23.4%	12.0%
Agriculture, Forestry & Mining	4.4%	88.2%	9.8%	5.2%
Entertainment & Recreation	0.7%	76.9%	26.3%	11.5%

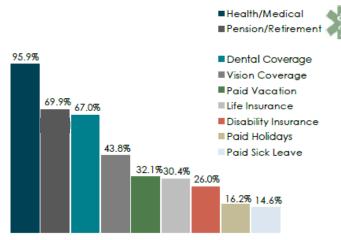
#### EDUCATION OF THE EMPLOYED

76.6 % have an education beyond high school



#### Fields of study

#### CURRENT BENEFITS OF THE FULL-TIME EMPLOYED



The majority (75.6%) of respondents employed full-time state that they are currently sharing the cost of health/medical insurance premiums with their employer. However, 11.8 percent indicate their employer pays the entire cost of insurance premiums.

#### EMPLOYED - likely to change employment

24.0% of employed are likely to change employment

Visual/Performing Arts & Design | 2.3%

- 27.8% are actively seeking new employment
- 17.9% are working multiple jobs
- · Currently working an average of 43 hours per week

Average age is 40 years old

- 30.5% currently working in the professional, paraprofessional & technical occupational category followed by 25.6% in the production, construction & material handling occupational category
- . \$14.51 median hourly wage
- \$60,000 median annual salary
- · Most frequently identified job search resources:
  - Internet 79.7%
  - Newspapers 18.0%
  - Networking through friends, family and acquaintances 14.8%
  - lowaWORKS Centers 14.0%
  - Private employment services 2.9%



#### **EDUCATION AND MEDIAN WAGE BY INDUSTRY**

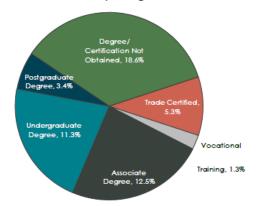
	Some Level Beyond High School	Associates	Undergrad Degree or Higher	Annual Salary	Hr. Wage
All Employed	76.6%	17.7%	37.2%	\$62,000	\$17.00
Agriculture, Forestry & Mining	60.1%	11.8%	29.5%	\$41,000	\$15.00
Construction	53.7%	16.0%	12.9%	\$63,000	\$20.00
Education	91.9%	10.0%	67.8%	\$54,000	\$14.00
Entertainment & Recreation	64.0%	16.0%	32.0%	\$39,000	\$9.50
Finance, Insurance & Real Estate	87.6%	20.3%	50.9%	\$72,500	\$17.00
Healthcare & Social Services	85.4%	28.1%	35.7%	\$58,000	\$15.03
Manutacturing	61.0%	12.7%	23.3%	\$76,000	\$18.14
Personal Services	70.0%	13.3%	25.5%	\$56,000	\$14.00
Protessional Services	77.7%	14.9%	42.2%	\$70,000	\$15.00
Public Administration & Government	83.9%	19.3%	45.9%	\$64,000	\$23.00
Transportation, Communication & Utilities	72.4%	13.8%	23.9%	\$69,000	\$18.25
Wholesale & Retail Trade This table includes all respondents without consideration of employment	61.5% status or willingness to change lenter emplo	17.1%	19.7%	\$55,000	\$11.00

#### UNEMPLOYED - likely to accept employment

- 11.1% of the respondents are unemployed\*
- 72.1% are likely to accept employment
- 65.0% are actively seeking employment
- Average age is 39 years old
- 56.2% are male; 43.8% are female

#### education:

· 52.4% have some post high school education



#### wages:

- \$13.00/hr to attract 66% of applicants
- \$15.00/hr to attract 75% of applicants
- \$12.00/hr lowest wage willing to accept(median)
- 64.6% expressed interest in seasonal and 62.6% expressed interest in temporary employment opportunities
- 49.5% expressed interest in working varied shifts
- Desired Occupational Categories:

	% Unemployed
	Likely to Accept
Production, Construction & Material Handling	36.7%
Professional, Paraprofessional & Technical	16.7%
Clerical/Administrative Support	15.3%
Sales	14.0%
Service	12.6%
Managerial/Administrative	3.3%
Agriculture	1.4%
Total	100%

#### Top desired benefits


Paid Vacation,

Paid Holidays, 10.3% Paid Sick Leave, 9.6%

Prescription Drug

Coverage, 8.0%

Disability
Insurance, 15.3%
Life Insurance,
11.1%



 61.8% indicated they prefer employment offers where employer and employee share the cost of medical insurance premiums.



#### Top job search resources



\*Employment status is self-identified by the survey respondent. The unemployment percentage does not reflect the unemployment rate published by the U.S. Bureau of Labor Statistics, which applies a stricter definition.

#### In partnership:





Data compiled and analyzed by: Iowa Workforce Development

**Labor Market Information Division** 

1000 E. Grand Avenue, Des Moines, Iowa 50319

Phone: (515) 281-7505 | Email: Laborshed.Studies@iwd.iowa.gov

## STATE OF IOWA LABORSHED STUDY

THE STATS:

Information compiled by lowe Workforce Development using Laborated data released 2019.

ANNUAL SALARY

#### MEDIANWAGESBYINDUSTRY:























MEDIAN WAGES OF THOSE UNLIKELY TO CHANGE EMPLOYMENT:

\$18.00/HR & \$65.000/YR

## EMPLOYED, LIKELY TO CHANGE EMPLOYMENT

#### MEDIANWAGESBYOCCUPATIONALCATEGORY1&GENDER:





\$14.50/HR MANAGERIAL













#### AGETHRESHOLDS2:

OVERALL:

7.00 to \$20.00/HR & \$65,000 to \$70,000/YR CUPATIONAL CATEGORY 3:



\$15.62-\$16.00/HR



\$20.44-\$22.00/HR



\$19.38-\$20.00/HR





\$13.72-\$14.50/HR SALES



\$15.00/HR

PRODUCTION

Insufficient data available to report hourly wage information within the agricultural occupational category. Range to attract 66% to 75% of applicants.

## UNEMPLOYED. LIKE

LOWEST MEDIAN WAGE



Six Primary Indicators of Performance	Detail
A. Employment Rate - 2nd Quarter After Exit	The percentage of participants who are in unsubsidized employment during the second quarter after exit from the program (for title I Youth, the indicator is the percentage of participants in education or training activities, or in unsubsidized employment during the second quarter after exit)
A-1. Title I Youth  Education and  Employment Rate -  2nd Quarter After Exit	The percentage of title I Youth program participants who are in education or training activities, or in unsubsidized employment, during the second quarter after exit from the program.
B. Employment Rate - 4th Quarter After Exit	The percentage of participants who are in unsubsidized employment during the fourth quarter after exit from the program (for title I Youth, the indicator is the percentage of participants in education or training activities, or in unsubsidized employment during the fourth quarter after exit)
B-1. Title I Youth Education and Employment Rate - 4th Quarter After Exit	The percentage of program participants who are in education or training activities, or in unsubsidized employment, during the fourth quarter after exit from the program.
C. Median Earnings - 2nd Quarter After Exit	The median earnings of participants who are in unsubsidized employment during the second quarter after exit from the program
D. Credential Attainment	The percentage of those participants enrolled in an education or training program (excluding those in on-the-job training (OJT) and customized training) who attain a recognized postsecondary credential or a secondary school diploma, or its recognized equivalent, during participation in or within one year after exit from the program. A participant who has attained a secondary school diploma or its recognized equivalent is included in the percentage of participants who have attained a secondary school diploma or its recognized equivalent only if the participant also is employed or is enrolled in an education or training program leading to a recognized postsecondary credential within one year after exit from the program
E. Measurable Skill Gains	The percentage of program participants who, during a program year, are in an education or training program that leads to a recognized postsecondary credential or employment and who are achieving measurable skill gains, defined as documented academic, technical, occupational, or other forms of progress, towards such a credential or employment.  Depending on the type of education or training program, documented progress is defined as one of the following:
	Documented achievement of at least one educational functioning level of a participant who is receiving instruction below the postsecondary education level;

- 2. Documented attainment of a secondary school diploma or its recognized equivalent;
- 3. Secondary or postsecondary transcript or report card for a sufficient number of credit hours that shows a participant is meeting the State unit's academic standards;
- 4. Satisfactory or better progress report, towards established milestones, such as completion of OJT or completion of one year of an apprenticeship program or similar milestones, from an employer or training provider who is providing training; or
- 5. Successful passage of an exam that is required for a particular occupation or progress in attaining technical or occupational skills as evidenced by trade-related benchmarks such as knowledge-based exams.

## F. Effectiveness in Serving Employers

Effectiveness in Serving Employers: WIOA sec. 116(b)(2)(A)(i)(VI) requires the Departments to establish a primary indicator of performance for effectiveness in serving employers. The Departments are piloting three approaches designed to gauge three critical workforce needs of the business community.

- Approach 1 Retention with the same employer addresses the programs' efforts to provide employers with skilled workers;
- Approach 2 Repeat Business Customers addresses the programs' efforts to provide quality engagement and services to employers and sectors and establish productive relationships with employers and sectors over extended periods of time; and
- Approach 3 Employer Penetration Rate addresses the programs' efforts to provide quality engagement and services to all employers and sectors within a State and local economy.

Since this indicator is a new approach for measuring performance under WIOA's six core programs, the Departments have implemented a pilot program during which States must select two of the three approaches to report data that the Departments will use to assess a permanent indicator. States may also voluntarily develop an additional State-specific approach. The Departments will evaluate State experiences with the various approaches and plan to identify a standardized indicator that the Departments anticipate will be implemented no later than the beginning of Program Year 2019.

10/17/2019 FINAL

#### WIOA Adult Performance levels -- PY2018

Annual (Post-IowaWorks conversion)

		Employment 2r	nd Qtr (former Ent	ered Empl. [1st])
Region	RWIB	Actual	Negotiated	90% of Neg
1	19090	75.7%	72%	64.8%
2	19095	72.1%	72%	64.8%
3 & 4	19160	73.4%	72%	64.8%
5	19115	72.1%	72%	64.8%
6	19030	65.6%	72%	64.8%
7	19120	71.1%	72%	64.8%
8	19155	66.2%	72%	64.8%
9	19125	70.9%	72%	64.8%
10	19130	69.6%	72%	64.8%
11	19135	68.8%	72%	64.8%
12	19140	74.5%	72%	64.8%
13	19145	69.8%	72%	64.8%
14	19150	68.9%	72%	64.8%
15	19075	67.6%	72%	64.8%
16	19080	75.4%	72%	64.8%
State		70.9%	72%	64.8%

Employment 4th Qtr (Empl Retention 3rd)			
Actual	Negotiated	90% of Neg	
76.3%	70%	63.0%	
73.7%	70%	63.0%	
73.7%	70%	63.0%	
00.00/	700/	00.00/	
68.9%	70%	63.0%	
69.7%	70%	63.0%	
71.4%	70%	63.0%	
66.5%	70%	63.0%	
70.50/	700/	00.00/	
72.5%	70%	63.0%	
70.3%	70%	63.0%	
70.4%	70%	63.0%	
73.6%	70%	63.0%	
68.9%	70%	63.0%	
69.3%	70%	63.0%	
67.5%	70%	63.0%	
74.3%	70%	63.0%	
71.6%	70%	63.0%	

Median Earnings 2nd Qtr after Exit				
Actual	Negotiated	90% of Neg		
\$5,481	\$4,900	\$4,410		
\$5,258	\$4,900	\$4,410		
\$5,877	\$4,900	\$4,410		
\$5,177	\$4,900	\$4,410		
\$5,718	\$4,900	\$4,410		
\$4,903	\$4,900	\$4,410		
\$5,640	\$4,900	\$4,410		
\$4,805	\$4,900	\$4,410		
\$5,175	\$4,900	\$4,410		
\$5,921	\$4,900	\$4,410		
\$5,523	\$4,900	\$4,410		
\$5,120	\$4,900	\$4,410		
\$5,466	\$4,900	\$4,410		
\$4,760	\$4,900	\$4,410		
\$5,022	\$4,900	\$4,410		
\$5,326	\$4,900	\$4,410		

Cred	ential Attainm	ent Rate
Actual	Negotiated	90% of Neg
61.7%	66%	59.4%
35.7%	66%	59.4%
48.3%	66%	59.4%
43.9%	66%	59.4%
12.5%	66%	59.4%
56.7%	66%	59.4%
64.3%	66%	59.4%
63.3%	66%	59.4%
46.2%	66%	59.4%
49.1%	66%	59.4%
43.2%	66%	59.4%
46.9%	66%	59.4%
56.3%	66%	59.4%
63.2%	66%	59.4%
52.1%	66%	59.4%
51.8%	66%	59.4%

Me	asurable Skill	s Gain	Region
Actual	Negotiated	90% of Neg	
22.5%	Baseline		1
0.0%	Baseline		2
25.0%	Baseline		3
30.2%	Baseline		5
4.3%	Baseline		6
13.4%	Baseline		7
5.3%	Baseline		8
8.9%	Baseline		9
9.3%	Baseline		10
7.1%	Baseline		11
6.1%	Baseline		12
37.3%	Baseline		13
14.6%	Baseline		14
41.6%	Baseline		15
8.0%	Baseline		16
14.3%	Baseline		State

June 2019, lowa transitioned to a WIOA compliant data management system. Performance outcomes are reflective of non-compliant WIOA policies in place during the period of performance. Outcomes may have been further impacted while transitioning from the legacy data management system. Iowa continues to refine reporting under WIOA.

#### 2019 Q4 RWIB Report Title III Wagner-Peyser

- End of Month December 2019 (seasonally adjusted) UI state at 2.9%. (U.S. is at 3.5%)
- Iowa's Labor Force Participation Rate: 71% (U.S. is at 63.2%)
- Total Regional Labor force: 60,750; Employment: 58,960, Unemployment: 1,800

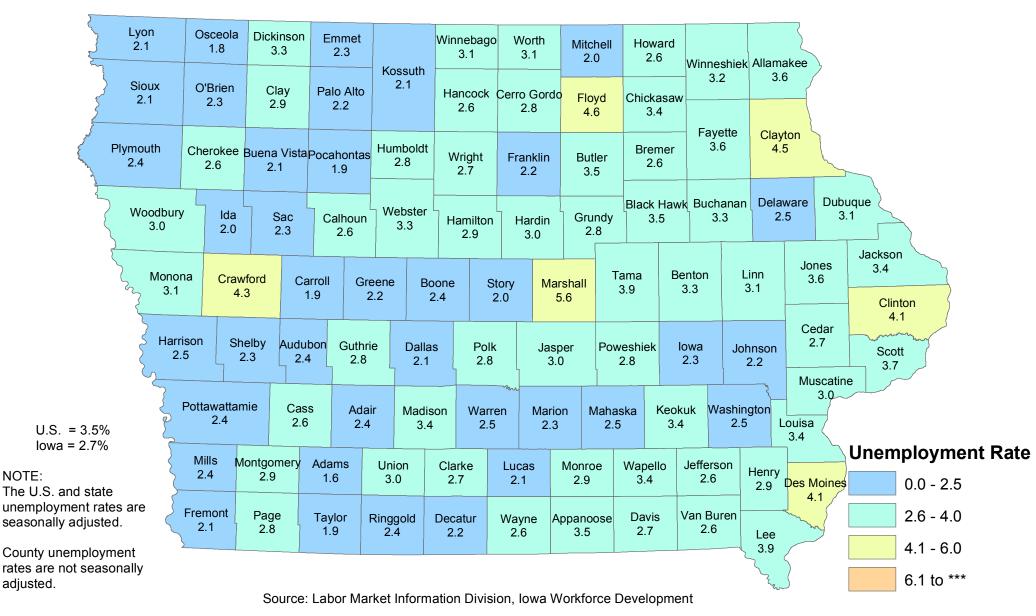
• December 2019 Region 2 data:

Cou	nty	#unemployed	UI Rate/not seasonally adjusted
•	Cerro Gordo	• 670	• 2.8%
•	Floyd	• 410	• 4.6%
•	Franklin	• 130	• 2.2%
•	Hancock	• 160	• 2.6%
•	Mitchell	• 130	• 2.0%
•	Winnebago	• 160	• 3.1%
•	Worth	• 140	• 3.1%

- During 2019 Q4, foot traffic in the center was at 3,454 customers. The Center held 108 workshops/classes and had 462 attendees. We also hosted 13 hiring events, with 78 participants.
- Regional Unemployment: October 1360, November 1500, December 1800
- We are encouraging all Veterans to register on the Home Base Iowa website, where their resume can be easily viewed by any business looking to hire Veterans: <a href="https://www.homebaseiowa.gov/">https://www.homebaseiowa.gov/</a> Home Base Iowa provides a platform in which businesses can seek out Veterans that may be transitioning out of the military or just looking for a new career- and recruit them to Iowa or entice them to stay. At the same time, Veterans can publish their resume and seek out businesses that are known to support Veteran employment.
- This last quarter we took on 14 new Veterans into case management, 8 of them referred and coenrolled with our WIOA partner programs. 13 of these Veterans have their resume and profile published on Home Base Iowa. We were able to share employment success stories of 8 Veterans this quarter.
- DVOP Peter Bieber has accepted a position with another organization, and is no longer with IowaWORKS. He will still be leading the organization of the Stand Down planned for September 2020. DVOP position will be posted.
- Iowa Workforce Development has a new Trade Workforce Advisor starting on 2/7. She will initially be focused on assisting Eaton employees with their transition. Her name is Anna Vaagensmith.
- RESEA Advisor Larry Faber retired from IWD after 36 years. His position has been filled by current Workforce Advisor, Rita Miller. Her position will be posted soon.
- We had one new Registered Apprenticeship program registered with the DOL
  - Sukup-Welding
- We have 1 Registered Apprenticeship positions open in the region:
  - Sukup-Welding
- Sukup was just recently awarded funding through the Employer Innovation Fund for Pre-Quality Pre Apprenticeship with West Fork. This funding from Future Ready Iowa will provide equipment and opportunities for students.

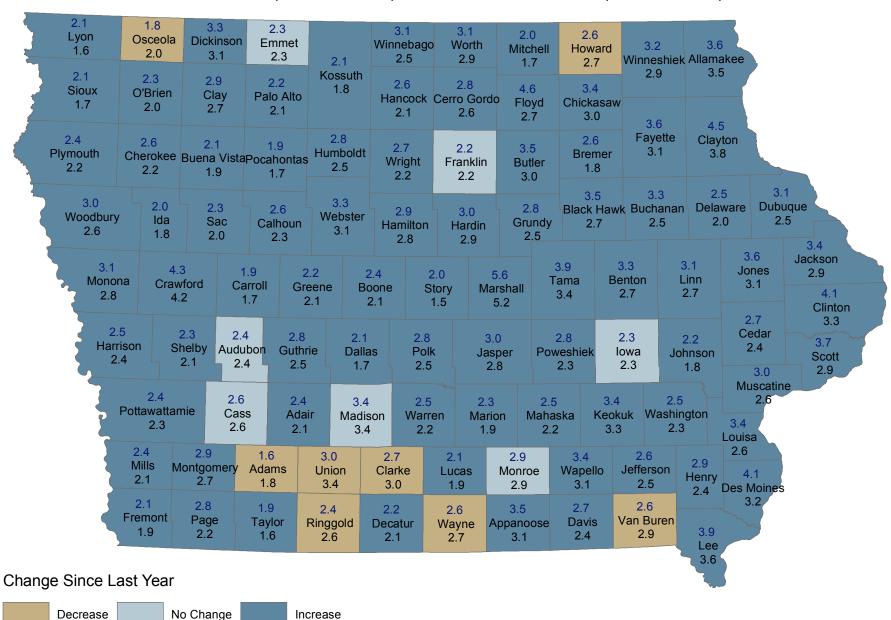
## Iowa Unemployment Rates by County

#### December 2019



### Unemployment Rates for Iowa Counties in December

December 2019 (Rate Above) and December 2018 (Rate Below)



#### **ENGLISH AS A SECOND LANGUAGE**

ALL SITES: JANUARY—MAY 2020

**Mason City** 

NIACC Campus, MH113C

Orientation/entry dates: Jan. 13 and Mar. 16

Day classes:

Monday, Tuesday, Wednesday, Thursday

*Beginners:* 8:30—10:30 a.m.

Intermediate/Advanced: 10:30 a.m. --12:00 p.m.

Evening/All Levels:

5:00 –8:00 p.m. Mon/Tues/Wed

**Charles City** 

Charles City NIACC Center, 203 Brantingham Street

Orientation/entry dates: Jan. 14 and Mar. 17

**Beginners:** 

9a.m.—11:00 a.m. Tuesday and Friday

Intermediate/Advanced:

10:30 a.m.—12:30 p.m. Tuesday and Friday

All Levels:

4:00—7:30 p.m. Tuesday



### ENGLISH AS A SECOND LANGUAGE

ALL SITES: JANUARY—MAY 2020

#### **Hampton**

Center One, 5 1<sup>st</sup> Street SW

Orientation/entry dates: Jan. 13 and Mar. 16

10:00—11:30 a.m. Mon/Wed Beginners

11:30 a.m.—1:00 p.m Mon/Wed Intermediate/Advanced\*

#### La Luz Hispana, 7 2nd Ave NE (Classes begin Jan. 13)

5:00—6:00 p.m Mon/Wed 6:00—7:30 p.m. Mon/Wed

Beginner/intermediate/advanced levels available.

Contact La Luz Hispana directly for information on classes: 641-812-1090

For more information or to register, contact Sandra Leake Adult Education and Literacy Coordinator 641-422-4176

sandra.leake@niacc.edu



<sup>\*</sup>For those who want to also transition to HSED

## Adult Basic Education/ High School Equivalency Diploma Schedule

MASON CITY: JANUARY—MAY 2020

*Orientation sessions:			
NIACC campus, McAllister Hall	Jan. 13 and Mar. 16: 9-12 a.m., 12:30—3:30 p.m.,		
211A	and 4-7 p.m.		

<sup>\*</sup>Note: students are required to attend these sessions.

Note: students are **required** to attend at least 8 hours per week

Spring 2020 Mason City High School Equivalency Schedule

					<u> </u>					
	Mone	day	Tues	uesday Wednesday		Thursday		Fri	day	
class		-10:00 a.m. 8:3010:00 a.m. 8:1510:00 a.m. 8:3010:00 a.m. STAR Reading (N) Math I (J) STAR Reading (N)		8:1510:00 a.m. Math I (J)	8:3010:00 STAR Reading					
Morning	10:15 Math I		10:15 Language			12:00 II (J)	10:15- Language		10:1512:00 Math II (J)	10:1512:00 Language Arts
	12:001: Open		12:001: Open			1:00 p.m. n lab	12:001:00 p.m. Open lab		classroom close	ed 12:0012:30
Afternoon class	1:003:00 p.m. Math I (S)	1:003:00 p.m. Math II (J) #	1:003:00 p.m. Science (S)	1:003:00 p.m. Language Arts (N)	1:003:00 p.m. Math I (S)	1:003:00 p.m. (J) # Math II	1:003:00 p.m. Language Arts (N)	1:003:00 p.m. Math I (S)	12:302:30 p.m. Math II (J) #	12:302:30 p.n Language Arts (
4	3:004:0 Open		3:004:0 Open			:00 p.m. n lab	3:004:00 p.m. Open lab			
Evening class	4:308:0 Language Arts/ (L	Social Studies					4:308:00 p.m. Math (all levels) (J)			

For more information or to register, contact
Heather McCleary
Adult Education and Literacy Assistant
641-422-4278

heather.mccleary@niacc.edu



## ADULT BASIC EDUCATION/ HIGH SCHOOL EQUIVALENCY DIPLOMA SCHEDULE

**CHARLES CITY: JANUARY—MAY 2020** 

## **Charles City**

Charles City NIACC center, 203 Brantingham Street

-		•
1 N 141	ientation	CACCIANCE
OH	ientation	Sessions.

Jan. 13 and Mar. 23: 9 a.m.-12 p.m.

Jan. 14 and Mar. 24: 2-5 p.m.

#### Class Schedule:

Monday	Tuesday	Wednesday	Thursday	Friday
9:00-12:00 Math		9:00-12:00 Language Arts		
1:003:00 p.m. Open lab/Science		1:003:00 p.m. Social Studies		1:003:00 p.m. Instructor Office Hours
	2:004:00 p.m. Open lab		2:004:00 p.m. Open lab	
	4:307:30 p.m. Math		4:307:30 p.m. Language Arts	

<sup>\*</sup>Note: students are **required** to attend at least 8 hours a week.

For more information or to register, contact 641-228-4634

robert.mulcahy@niacc.edu



## ADULT BASIC EDUCATION/ HIGH SCHOOL EQUIVALENCY DIPLOMA SCHEDULE

SURROUNDING AREA: JANUARY—MAY 2020

#### **Hampton**

Center One, 5 1st Street SW

Orientation/entry dates: Jan. 13 and Mar. 16, 3:30—7:30 p.m.

#### Schedule:

\*Note: students are **required** to attend at least 8 hours/week

3:30—7:30 p.m. Monday/Wednesday

All subjects

#### Garner

Garner Education Center, 325 W. 8th Street

Orientation/entry dates: Jan. 14 and Mar. 24

Schedule:

3:30—7:30 p.m. Tuesday/Thursday All subjects

Note: students are **required** to attend these sessions

#### **Forest City**

Forest City HS, Room 303

Orientation/entry dates: Jan. 14 and Mar. 24

Schedule:

5:00—8:00 p.m. Tuesday/Thursday All subjects

Note: students are **required** to attend these sessions

For more information or to register, contact

Heather McCleary
Adult Education and Literacy Assistant
641-422-4278

heather.mccleary@niacc.edu



# Iowa Vocational Rehabilitation Services: Investing in Iowans Program Year 2018 (July 1, 2018 – June 30, 2019)

## Vocational Rehabilitation is an investment in Iowa

- \* A Total of **2,110** VR lowans with disabilities obtained employment in the 2018 program year.
- \*Approximately **96.4 percent of** successful VR job candidates remain in Iowa working, paying taxes, and contributing to their communities.
- \*A total of 676 VR job candidates were receiving public support for living expenses (SSI, SSDI, TANF, General Assistance) and after receiving services, they are now employed and of those, 97 now support themselves, a savings of \$900,276 annually for the state.

#### The investment pays off

- \*lowans with disabilities served by IVRS in PY 2018 have an estimated income of \$41.4 million annually.
- This reflects growth of over \$26.6
   million from increased
   employment and over \$6.3 million
   from increased earnings.
- \*lowa Vocational Rehabilitation
  Services has a positive impact on
  linking our youth with disabilities to
  career pathways! **Twenty-nine percent** of our referrals come from
  lowa School Districts and **905 students** were successfully employed,
  working **30 hours/week** with average
  earnings of **\$12.21 / hour**.
- \$4.92 million was spent on postsecondary tuition assistance, facilitating educational and occupational skills attainment.

#### Iowa Vocational Rehabilitation Services: Investing in Iowans -- Program Year 2018

1. 200,000 new jobs In PY2018, IVRS placed 2,110 lowans with disabilities into competitive employment. IVRS assisted 31 entrepreneurs with their lowa business! From 2015-2018, 125 businesses were successfully started, expanded or acquired with support from IVRS.

#### Agency-wide

PY	Potentially Eligible Students Served	Job Candidates Served	Total Job Candidates Served	Closed, Rehabilitated	Hours Worked per Week	Average Hourly Wage
2018	7,149	16,805	23,954	2,110	28	\$12.45
2017	4,726	17,514	22,240	2,090	29	\$12.09
2016	1,918	17,779	19,697	2,230	30	\$12.03
2015	222	17,654	17,876	2,283	31	\$11.84

2. 15% Reduction in government IVRS provides services to individuals with disabilities that span many fields including partnering with the Department of Education, Department of Corrections, Department of Human Services, Department of Veteran Affairs and the Department of Labor. 97 Individuals were on public support for their living expenses and are now supporting themselves, a savings of \$900,276 annually for the state.

#### Veterans

PY	Veterans Referred	Closed, Rehabilitated	Hours Worked per Week	Average Hourly Wage
2018	160	40	30	\$14.22
2017	178	49	31	\$14.93
2016	194	48	33	\$12.87
2015	194	63	33	\$14.10

- **3. 25% Increase in family incomes** For those successful IVRS employment outcomes, there was an income increase of \$32.9 million from the time of their application status until their case file closure. This is a 487% increase in their income, as reported at application.
- 4. Schools in the nation 29% of our referrals come from lowa school districts for youth in transition. In PY2018, 905 students were successfully employed working 30 hours a week, with average earnings of \$12.21/hour. Over \$4.92 million was spent on tuition assistance for students in our post-secondary training programs to obtain educational and occupational skills training to help compete in today's labor market.

#### **Transition Students**

PY	Potentially Eligible Students Served	Transition Students Served	Total Transition Students Served	Closed, Rehabilitated	Hours Worked per Week	Average Hourly Wage
2018	7,149	3,720	10,656	905	30	\$12.21
2017	4,726	3,769	8,495	927	32	\$11.86
2016	1,918	3,806	5,724	993	34	\$11.67
2015	222	3,911	4,133	971	34	\$11.63
2014	1	4,995	4,996	936	34	\$10.88